# Week 51 Dec 14-Dec 20, 2014 Week 52 Dec 21-Dec 27, 2014

- •In week 51 there were: 59 cases of influenza A 1 case of influenza B
- In week 52 there were:
  91 cases of influenza A
  0 case of influenza B
- A total of **204** cases of influenza A and **4** cases of influenza B have been reported since the start of the current influenza season
- Influenza A virus detections have significantly increased these two weeks

Laboratory



These two weeks there were
 12 hospitalizations, 2 ICU
 admissions, and 0 deaths
 associated with a laboratory-confirmed diagnosis of
 influenza

The reason for the reported hospitalizations, ICU admissions, and deaths does not have to be attributable to the influenza diagnosis

 The following regional proportions have been observed among cases of influenza this season:

> Winnipeg (53%) Northern (5%) Prairie Mountain (22%) Southern (14%) Interlake-Eastern (6%)

Severity



Geography



- The proportion of patients visiting sentinel physicians for influenza-like-illness:
  - **2.31%** in week 51 **8.37%** in week 52 (5.01% in week 50)

Outpatient ILI (sentinels)



- Manitoba's influenza activity, as estimated by Google search data is Intense
- •Calls to Health Links Info Santé:

28 calls in Week 51 26 calls in Week 52 (15 calls in week50)

Syndromic Surveillance



- Units of oseltamivir dispensed from community retail pharmacies:
  - **115** in week 51 **134** in week 52
- •A total of **512** units have been dispensed since Oct 1, 2014

Treatment



•Since September 1, 2014, a total of 12 lab-confirmed outbreaks of influenza A have been reported

Institutional Outbreaks



•Since September 1, 2014, **no** isolates have tested positive for resistance to either oseltamivir or zanamivir

Antiviral Resistance



As of December 6, 2014,
 12.4% of Manitobans had received the seasonal influenza vaccine
 This provisional estimate is subject to change

**Immunization** 







# **In Summary**

• There were **150** laboratory-confirmed case of influenza A and **1** case of influenza B reported in week 51 and week 52

# Surveillance Measures

# 1. Laboratory Surveillance

Reports of influenza nucleic acid detection, culture isolation, and enzyme immunoassay (EIA) detections are received from Cadham Provincial Laboratory (CPL) and occasionally other laboratories. These reports are forwarded to the Public Health Surveillance (PHS) Unit within 24 hours of confirmation.

CPL performs testing for other respiratory viruses including parainfluenza, RSV, adenovirus, rhinovirus, coronavirus, enterovirus, and bocavirus. The total number of other respiratory viruses detected is reported to PHS on a weekly basis.

In week 51, there were:

- 59 cases of influenza A reported;
- 1 cases of influenza B reported.

In week 52, there were:

- 91 cases of influenza A reported;
- **0** cases of influenza B reported.

Since the beginning of this season, there have been:

- 204 cases of influenza A reported;
- 4 case of influenza B reported.

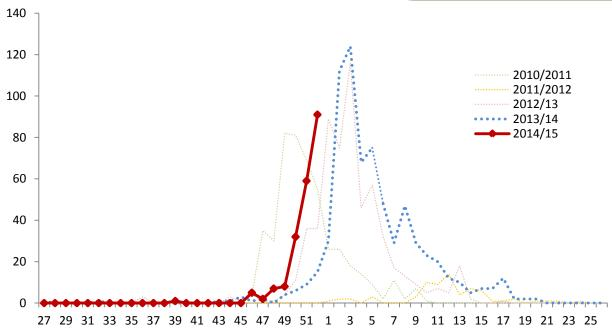


Figure 1. Number of laboratory-confirmed influenza A cases by week

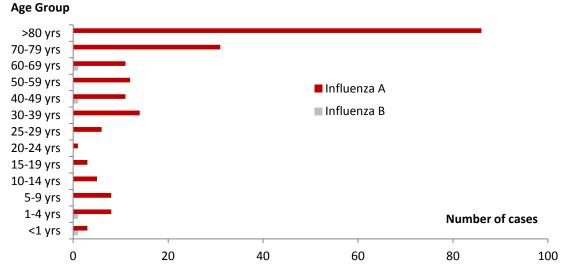


Figure 2. Cases of influenza A and B by age group, Manitoba, 2014/15

## 2. Outpatient ILI (Sentinel Physicians)

The proportion of patients seen for an ILI

- Week 51: 2.31%
- Week 52: 8.37%

The proportion is lower than observed at the same time last season.

Manitoba Health participates in the National *FluWatch* Program coordinated by PHAC. In addition to laboratory-confirmation of influenza, this program relies on weekly reports of ILI as reported by 27 current Manitoban sentinel physicians in all five RHAs (Northern, Southern, Prairie Mountain, Interlake-Eastern, and Winnipeg).

Manitoba Health receives weekly reports from PHAC presenting the provincial ILI rate and the specific data for each of the participating sentinel physicians. The graph below depicts the proportion of total patients who were seen for an ILI. These numbers should be interpreted with caution as the number of sentinel physicians reporting to *FluWatch* varies from week to week and may not be representative of ILI activity across the province.

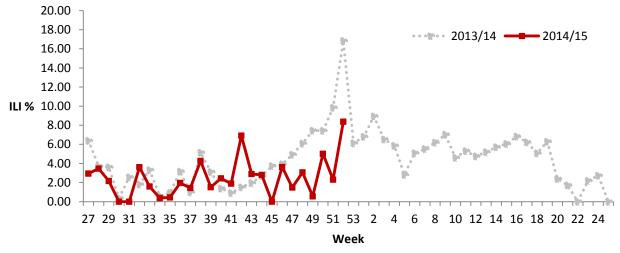


Figure 3. Proportion of patients seen for influenza-like illness as reported by FluWatch sentinel physicians by week for the 2013/14 and 2014/15 influenza seasons, Manitoba

# Health Links - Info Santé (HL-IS)

HL-IS is a 24-hour, 7-days a week telephone information service staffed by registered nurses with the knowledge to provide answers over the phone to health care questions and guidance to appropriate care. When a caller phones HL-IS and selects the Influenza Service, they are given an option to select information on (1) the groups of individuals who are at an increased risk of serious illness, (2) how to arrange a flu shot, (3) the annual influenza immunization campaign, or (4) the management of flu and its potential complications.

Calls to Health Links - Info Santé:

- There were 28 calls in week 51
- There were **26** calls in week 52

The weekly total is comparable to the total observed at the same time last season.

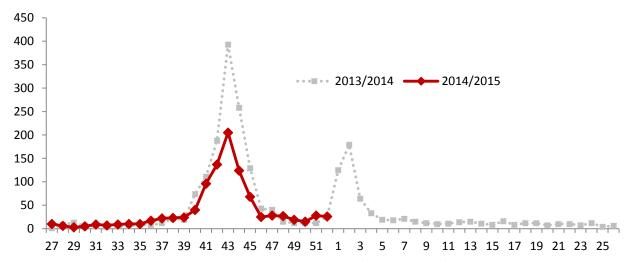


Figure 4. Number of calls to Health Links – Info Santé in the 2013/14 and 2014/15 influenza seasons, Manitoba

## **Severity (Clinically Severe Cases)**

This season, PHAC is requesting provinces and territories to report the number of hospitalizations, ICU admissions, and deaths <u>associated</u> with a lab-confirmed report of influenza. The reason for hospitalization, ICU admission, or death does not have to be attributable to the influenza diagnosis in order to be included in this count. These data are collected in order to continue with the surveillance system implemented during the 2009 H1N1 pandemic to help monitor the severity/burden of illness during the influenza season.

In week 51 and week 52 there were:

- 12 hospitalizations, of which
- 2 resulted in an ICU admission; and
- 0 deaths.<sup>1</sup>

Since the beginning of the season, there have been:

- 18 hospitalizations, of which
- 2 resulted in an ICU admission; and
- 0 deaths.<sup>1</sup>

<sup>\*</sup>Hospitalized cases are reported based on laboratory report date.

<sup>&</sup>lt;sup>1</sup> The reason for hospitalization, ICU admission, or death does not have to be attributable to the influenza diagnosis in order to be included in this count.

## **Institutional Outbreaks**

Outbreaks of influenza must be accompanied by a positive influenza lab report to be counted. The outbreak-related cases reflected on tables and figures within this report are lab-confirmed. However, note that most outbreak-related cases will not be lab-confirmed.

In week 51 and week 52 there were:

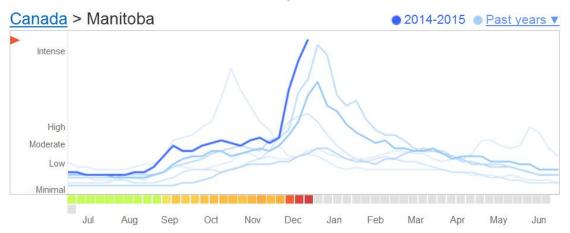
- 7 outbreaks of influenza A;
- 0 outbreaks of influenza B.

Since the beginning of the season, there have been:

- 12 outbreaks of influenza A;
- 0 outbreaks of influenza B.

# **Syndromic Surveillance**

Google Flu Trends uses certain influenza-related search terms as indicators of influenza activity. These aggregated search data are used to estimate influenza activity. Google Flu Trends compares current estimates against a historic baseline of influenza activity for the relevant area or region. Depending on whether the current estimate is higher or lower than the baseline, the general activity is classified as Minimal, Low, Moderate, High, or Intense. As of December 28, 2014 Manitoba's influenza activity was Intense.



Week: 51 Dec 14-Dec 20, 2014 Week: 52 Dec 21-Dec 27, 2014

## [MANITOBA INFLUENZA SURVEILLANCE REPORT]

# Sub-Typing, Strain Characterization, and Antiviral Resistance

## Sub-Typing:

Sub-typing of influenza A specimens as reported by CPL, 2014/2015 flu season, Manitoba

A/H1	A/H3	A Unsubtyped	A Total
0	107	41	149

# Strain Characterization:

Since September 1, 2014, NML has antigenically characterized **59** influenza viruses (37 H3N2, 2 H1N1, and 20 B viruses) that were received from Canadian laboratories with the following results:

Strain	Number	Number of viruses		
	Canada	Manitoba		
A/Switzerland/9715293/2013-like <sup>1</sup>	31	1		
A/Texas/50/2012 (H3N2)-like <sup>2</sup>	6	0		
A/California/07/09 (H1N1)-like <sup>3</sup>	2	0		
B/Massachusetts/02/12-like (B Yamagata lineage) 4	20	1		

#### **Antiviral Resistance:**

Since September 1, 2014, NML has performed drug susceptibility testing on influenza isolates received from Canadian laboratories with the following results:

Antiviral resistance by influenza virus type and subtype, Canada, 2014/2015						
Virus	Oseltamivir		Zanamivir		Amantadine	
type/subtype	# Resistant	# Sensitive	# Resistant	# Sensitive	# Resistant	# Sensitive
A(H3N2)	0	103	0	103	152	1
A(H1N1)	0	2	0	2	2	0
В	0	18	0	18	N/A	N/A

N/A = Not applicable

The isolates tested from CPL had the following results:

Antiviral resistance by influenza virus type and subtype, Manitoba, 2014/2015						
Virus	Oseltamivir		Zanamivir		Amantadine	
type/subtype	# Resistant	# Sensitive	# Resistant	# Sensitive	# Resistant	# Sensitive
A(H3N2)	0	0	0	0	0	0
A(H1N1)	0	0	0	0	0	0
В	0	1	0	1	N/A	N/A

<sup>&</sup>lt;sup>1</sup> A/Switzerland/9715293/2013 is the H3N2 virus selected for the 2015 Southern Hemisphere influenza vaccine. It is related to, but antigenically and genetically distinguishable from the A/Texas/50/2012 vaccine virus.

<sup>&</sup>lt;sup>2</sup> A/Texas/50/2012 is the recommended H3N2 component for the 2014-2015 influenza vaccine.

<sup>&</sup>lt;sup>3</sup> A/California/07/2009 is the recommended H1N1 component for the 2014-2015 Northern hemisphere influenza vaccine.

<sup>&</sup>lt;sup>4</sup> B/Massachusetts/02/12-like virus, which belongs to the B Yamagata lineage, is the recommended influenza B component for the 2014-2015 Northern hemisphere influenza vaccine.

Week: 51 Dec 14-Dec 20, 2014 Week: 52 Dec 21-Dec 27, 2014

## [MANITOBA INFLUENZA SURVEILLANCE REPORT]

#### **Abbreviations**

ACF = acute care facility

CPL = Cadham Provincial Laboratory

HL-IS = Health Links - Info Santé

PHAC = Public Health Agency of Canada

ICU = intensive care unit

ILI = influenza-like-illness

LTCF = long term care facility

NML = National Microbiology Laboratory

PHS = Public Health Surveillance

RHA = Regional Health Authority

WRHA = Winnipeg Regional Health Authority

## **Explanatory Notes and Definitions**

#### Cumulative data:

Cumulative data includes updates to previous weeks; due to reporting delays or amendments, the sum of weekly report totals may not add up to cumulative totals.

#### Data extraction date:

Manitoba-specific information contained within this update is based on data confirmed in Manitoba's PHS Unit databases on or before **Dec 19, 2014**, the date of data extraction.

#### ILI in the general population:

Acute onset of respiratory illness with fever and cough and with one or more of the following – sore throat, arthralgia, myalgia, or prostration, which is likely due to influenza. In children under 5, gastrointestinal symptoms may also be present. In patients under 5 or 65 and older, fever may not be prominent.

## ILI outbreaks:

Schools: Greater than 10% absenteeism (or absenteeism that is higher (e.g. >5-10%) than expected level as determined by school or public health authority) which is likely due to ILI.

Hospitals and residential institutions: Two or more cases of ILI within a seven-day period, including at least one laboratory confirmed case.

Other settings: Two or more cases of ILI within a seven-day period, including at least one laboratory confirmed case; i.e. workplace, closed communities.

#### Specimen collection date:

The date the laboratory specimen is taken is used to assign cases to the appropriate week in this report. However, hospitalized/ICU cases are reported based on laboratory report date.

For other Epidemiology and Surveillance reports, please view the Manitoba Health internet website: http://www.gov.mb.ca/health/publichealth/surveillance/index.html

For national surveillance data, refer to:

http://www.phac-aspc.gc.ca/fluwatch/index-eng.php