

PROFESSIONAL SERVICE - PRACTICAL SOLUTIONS

Sheet List Table

SHEET NUMBER	REVISION NO	SHEET TITLE
Civil		
C1	R00	SITE PLAN
L1	R00	PLAN VIEW, SECTIONS & DETAILS
L2	R00	CONSTRUCTION DETAILS & NOTES
L3	R00	DISCHARGE DETAILS

GENERAL ANNOTATION						
ITEM	SYMBOL	REMARKS				
ELEVATION CALLOUT		"A" DENOTES DETAIL No., "B" DENOTES DETAIL LOCATION				
DETAIL CALLOUT	AB	"A" DENOTES DETAIL No., "B" DENOTES DETAIL LOCATION				
DETAIL CALLOUT, SECTION	AB	"A" DENOTES DETAIL No., "B" DENOTES DETAIL LOCATION				
WALL SECTION CALLOUT	A B	"A" DENOTES DETAIL No., "B" DENOTES DETAIL LOCATION				
BUILDING SECTION CALLOUT	A B	"A" DENOTES DETAIL No., "B" DENOTES DETAIL LOCATION				
ROOM NUMBER CALLOUT	101					
DOOR NUMBER CALLOUT	D101					
WINDOW NUMBER CALLOUT	W101					
REVISION NUMBER CALLOUT	(1)					

ABBRE\	/IATIONS LEGEND							
ARCH	ARCHITECTURAL	CORR	CORRIDOR	FTG	FOOTING	O/C	ON CENTRE	
B.U.	BUILT-UP	DIA	DIAMETER	GALV	GALVANIZED	OD	OUTSIDE DIAMETER	
B.L.L.	BOTTOM LOWER LAYER	DIAG	DIAGONAL	G.L.	GRID LINE	PRE-ENG	PRE-ENGINEERED	
B.U.L.	BOTTOM UPPER LAYER	DS	DOWNSPOUT	H/C	HANDICAPPED	PREFIN	PREFINISHED	
BD	BOARD	DTL	DETAIL	HORIZ	HORIZONTAL	PROJ	PROJECTION	
BLDG	BUILDING	DP	DEEP	HR	HOUR	PTD	PAINTED	
BLKG	BLOCKING	DWG	DRAWING	HT	HEIGHT	P.L.	PROPERTY LINE	
BOT	BOTTOM	E/F	EACH FACE	INSUL	INSULATION	R/W	REINFORCED WITH	
B/W	BOTH WAYS	E/S	EACH SIDE	ID	INSIDE DIAMETER	REINF	REINFORCING	
BRG	BEARING	E/W	EACH WAY	INT	INTERIOR	REQD	REQUIRED	
C.L.	CENTERLINE	EL	ELEVATION	LG	LONG	SCH	SCHEDULE	
C/W	COMPLETE WITH	ELEV	ELEVATION	LOC	LOCATION	SECT	SECTION	
CANT	CANTILEVER	EQ	EQUIVALENT	MACH	MACHINE ROOM	SHTG	SHEATHING	
C.J.	CONTROL JOINT	EXT	EXTERIOR	MAX	MAXIMUM	SIM	SIMILAR	
COL	COLUMN	F/H	FULL HEIGHT	MFR	MANUFACTURER	SQFT	SQUARE FOOT	
COMP	COMPACTED	F/O	FACE OF	MID	MIDDLE	SQM	SQUARE METER	
CONC	CONCRETE	FD	FLOOR DRAIN	MIN	MINIMUM	STD	STANDARD	
CONST	CONSTRUCTION	FND	FOUNDATION	NIC	NOT IN CONTRACT	STOR	STORAGE	
CONT	CONTINUOUS	FLR	FLOOR	NO.	NUMBER	STRL	STRUCTURAL	

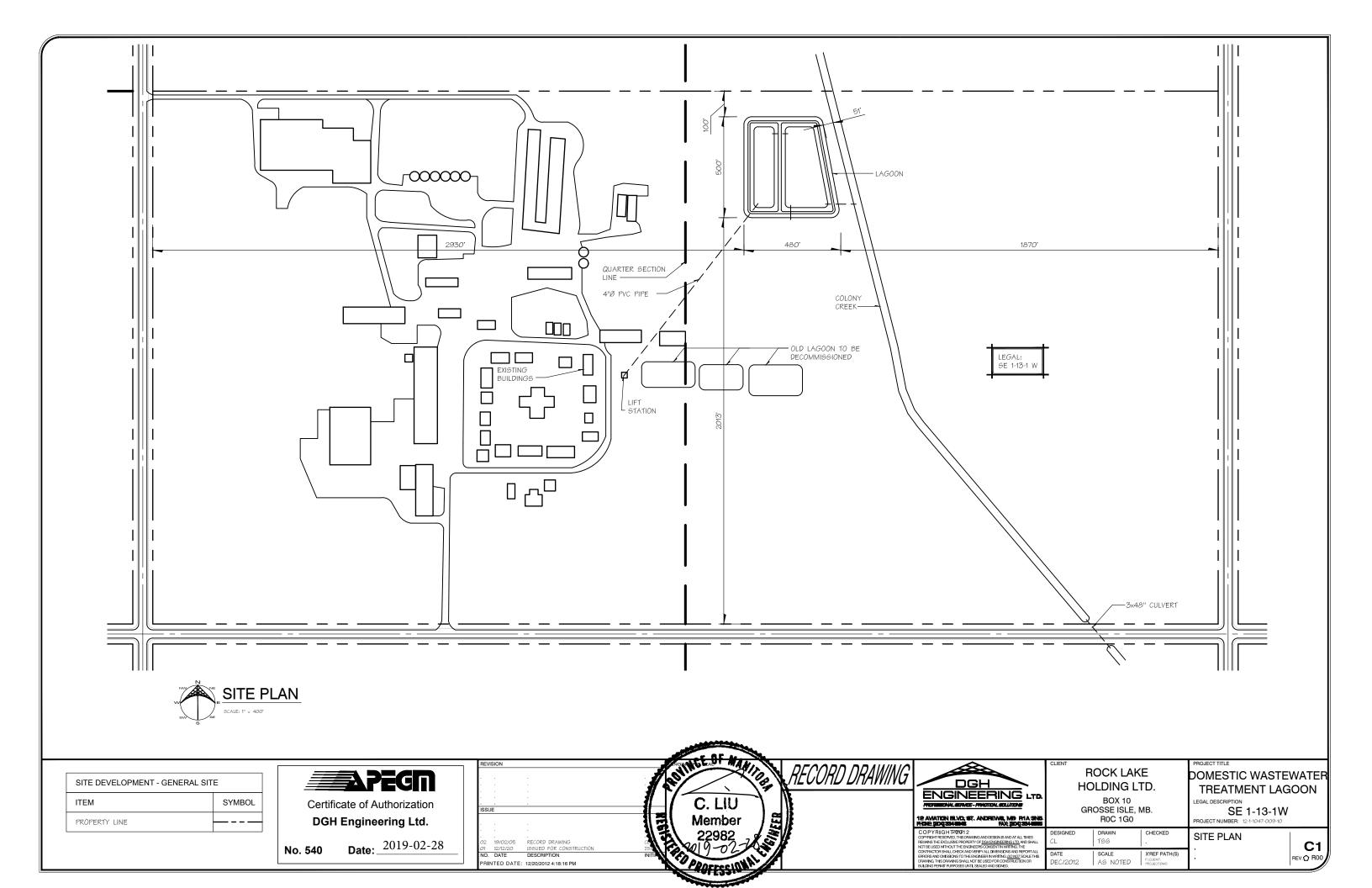
ROCK LAKE HOLDING LTD.

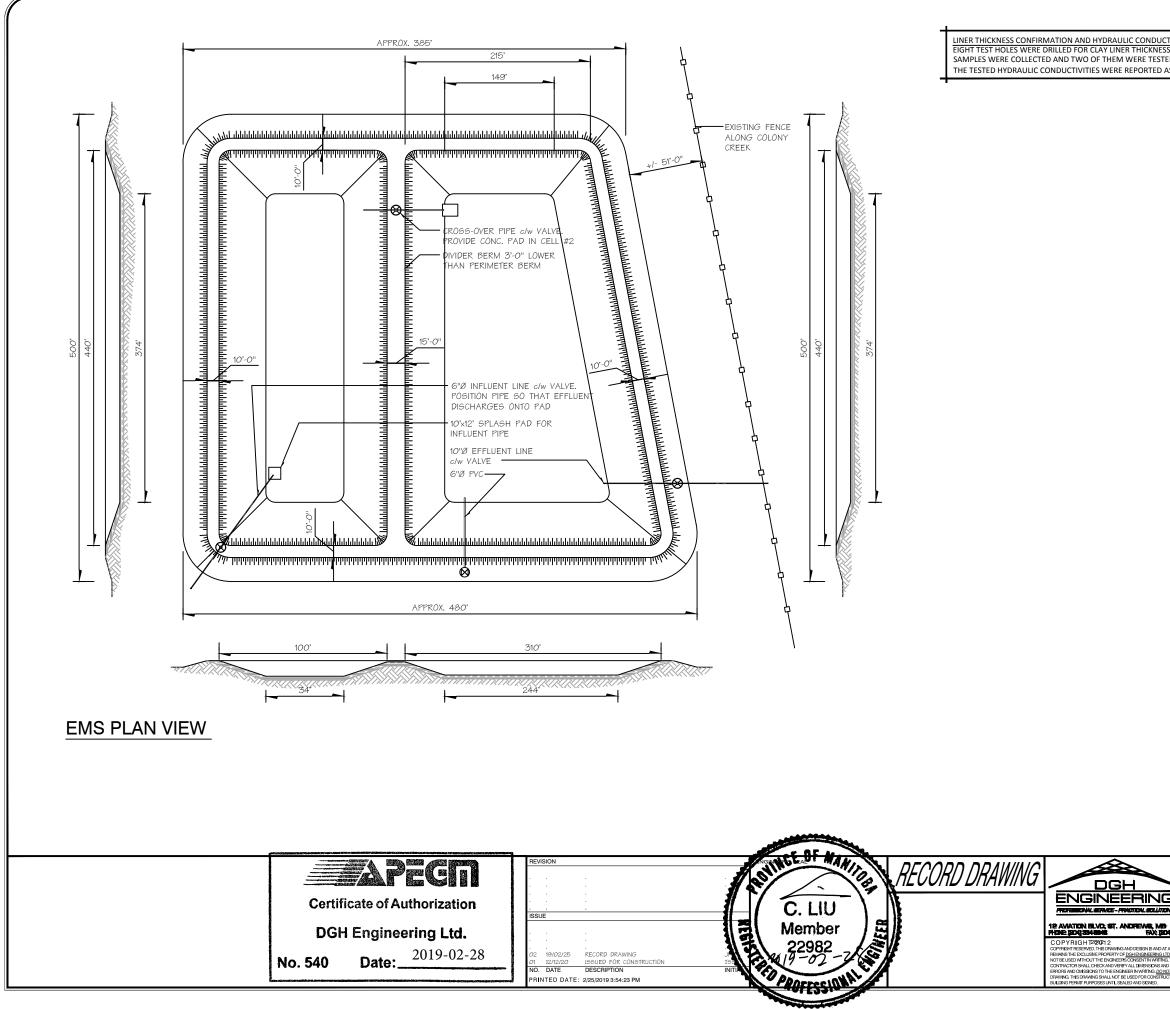
DOMESTIC WASTEWATER TREATMENT

PRINTED DATE: 2/25/2019 3:54:13 PM

		T.L.L.	TOP LOWER LEVEL
		T.U.L.	TOP UPPER LEVEL
		T&G	TONGUE & GROOVE
		T&B	TOP & BOTTOM
		THKG	THICKENING
		THRU	THROUGH
		TJ	TIE JOIST
		T/O	TOP OF
		TYP	TYPICAL
		U/S	UNDERSIDE
		UNO	UNLESS NOTED OTHERWISE
		VERT	VERTICAL
		W/	WITH
		WP	WORK POINT
		W/R	WASHROOM
	1		


RECORD DRAWING





UCTIVITY TEST
IESS CONFIRMATION. THREE CORE
STED FOR HYDRAULIC CONDUCTIVITY.
D AS 7.5 X 10 ⁻⁹ cm/s AND 3.2 x 10 ⁻⁸ cm/s.

	HC	OCK LAK DLDING L BOX 10 OSSE ISLE, P ROC 1G0	ΓD.	PROJECT TITLE DOMESTIC WASTEWATER TREATMENT LAGOON LEGAL DESCRIPTION SE 1-13-1W PROJECT NUMBER: 12-1-027-029-10	
IND AT ALL TIMES ING LTD, AND SHALL INTING, THE	DESIGNED CL	DRAWN TSS	CHECKED	PLAN VIEW, SECTIONS & DETAILS	11
NS AND REPORT ALL 	DATE DEC/2012	SCALE AS NOTED	X'REF PATH(S)		REV. C ROO

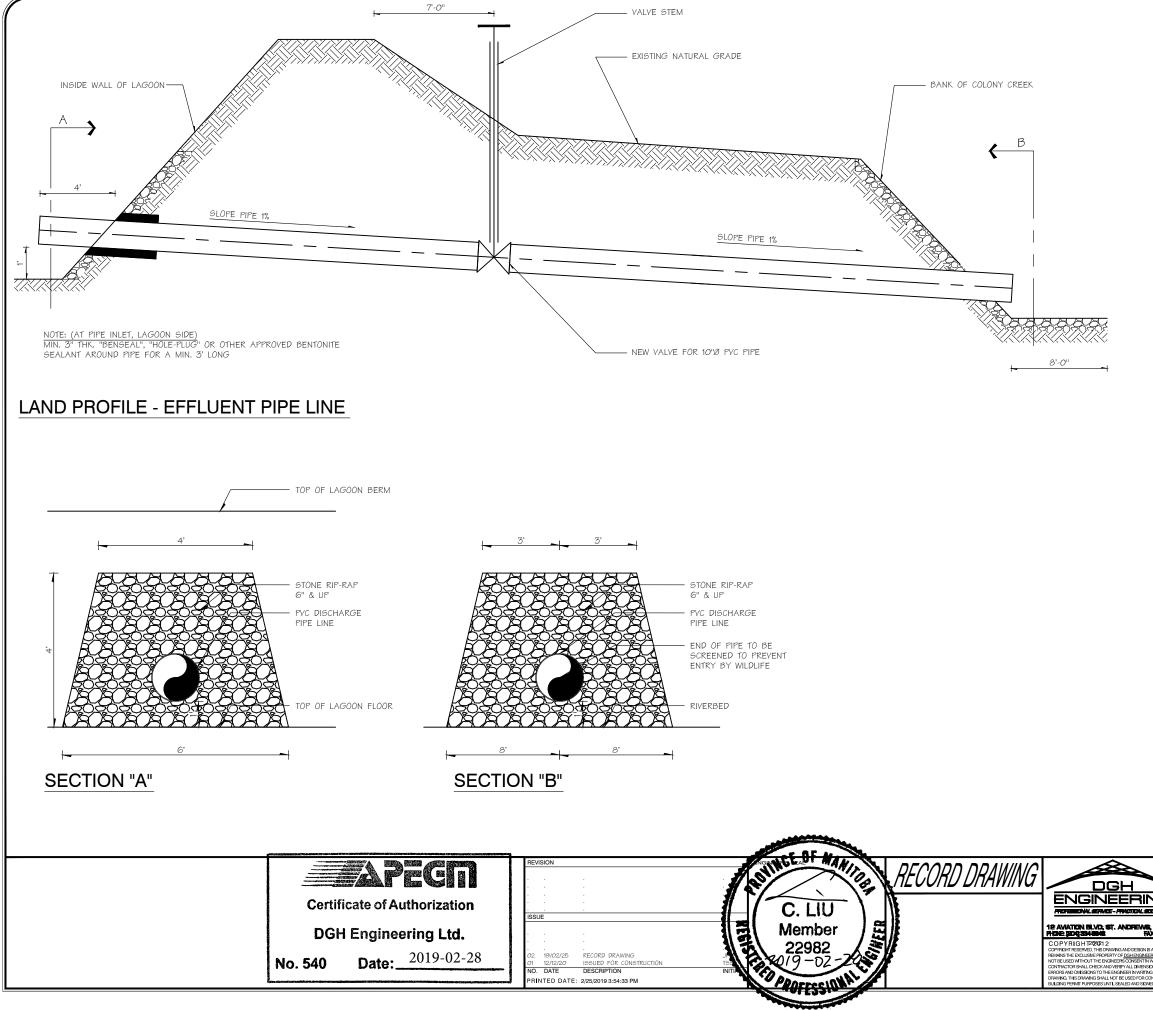


PRINTED DATE: 2/25/2019 3:54:28 PM

OF	EARTHEN	MANURE
Ν		

	1. 641	÷	1. 241
10'			

	HC	OCK LAK DLDING L BOX 10 OSSE ISLE, I ROC 1G0	TD.	PROJECT TITLE DOMESTIC WASTEN TREATMENT LAG LEGAL DESCRIPTION SE 1-13-1W PROJECT NUMBER: 12-11/047-009-10	
ND AT ALL TIMES NG LTD, AND SHALL RTING, THE	designed CL	DRAWN TSS	CHECKED	CONSTRUCTION DETAILS & NOTES	L2
IS AND REPORT ALL <u>DO NOT</u> SCALE THIS STRUCTION OR	DATE DEC/2012	SCALE AS NOTED	X'REF PATH(S) FACLIENTA PROJECTIONG		REV. C R00



명종 [월() / 111 년 년 / 111 년 년 년 (111 년 111 년	HC	OCK LAK LDING L BOX 10 OSSE ISLE, I ROC 1G0	ΓD.	PROJECT TITLE DOMESTIC WASTEWATER TREATMENT LAGOON LEGAL DESCRIPTION SE 1-13-1W PROJECT NUMBER: 12-1-047-009-10	
ND AT ALL TIMES ING LTD, AND SHALL FITING. THE	DESIGNED CL	drawn TSS	CHECKED	DISCHARGE DETAILS	L3
NS AND REPORT ALL <u>DO NOT</u> SCALE THIS ISTRUCTION OR D.	DATE DEC/2012	scale As noted	X'REF PATH(S) FACLIENTI PROJECTIDWG		REV. 🗘 R00