

Environment Act Proposal

Juliana Manufacturing Ltd. – 355 Transport Road

2014 November Final Report - 14-1078

November 10, 2014

Environmental Approvals Branch Manitoba Conservation and Water Stewardship Suite 160, 123 Main Street Winnipeg, Mantioba R3C 1A5

Attention: Tracy Braun, M.Sc. Director

Environment Act Proposal on behalf of Juliana Manufacturing Ltd. (Juliana)

Dear Ms. Braun

Please find enclosed a copy of the Environmental Act Proposal (EAP) for Juliana's manufacturing facility located at 355 Transport Road in the Rural Municipality of Springfield, Manitoba. This EAP is being submitted with the intention of obtaining a licence as a Class 1 Development under the Environment Act. The EAP describes the site, the operations, environmental conditions, potential effects of Juliana operations, and the measures that have been or will be taken to prevent or mitigate adverse environmental effects. The Juliana facility has been operating since 1999 and continued operation is not expected to impact the environment.

As required, a \$1,000 application fee is included with this EAP.

If you have any questions regarding this proposal, please contact me at (204) 453-2301.

Yours sincerely,

DILLON CONSULTING LIMITED

Francesco Zurzolo, M.Sc., E.I.T. Project Manager

FMZ/knp

Encl.

cc:

Our file: 14-1078

O:\PROJECTS\FINAL\141078\Reports\Final\Environment Act Proposal_Final_2014.11.10.docx



Dillon Consulting Limited

1558 Willson Place Winnipeg, MANITOBA R3T 0Y4 Tel: 204.453.2301 Fax: 204.452.4412 **Environment Act Proposal Form**



Name of the development: Juliana Manufacturing Ltd. Type of development per Classes of Development Regulation (Manitoba Regulation 164/88): Pet Treat Manufacturing and Wastenater Treatment Legal name of the applicant: Juliana Manufacturing Ltd. Contact Person: Mark vander Meulen Province: Man, toba Postal Code: R2C222 city: Springfield Phone Number: 204-668-9989 Fax: 204-668-9943 email: markvantatmts, net Location of the development: 355 Transport Road. Contact Person: Mark VanherMeulen Street Address: 355 Transport Road. Legal Description: City/Town: Springfield Province: Manitoba Postal Code: R2C2Z2 Phone Number: 204-668-9989 Fax: 204-668-9943 email: markvan atmts. net Name of proponent contact person for purposes of the environmental assessment: Mark Vander Meulen Phone: 204-668-9989 Mailing address: 355 Transport Road Fax: 204-668-9943 Pringfield, Manifeba Canada Pac 222 Box 5 RR5 Group 582 Email address: markvanat mts. h Webpage address: Signature of proponent, or corporate principal of corporate proponent: Sept. 3/2014 Vander Mente Printed name:

1

Executive Summary

Juliana Manufacturing Ltd. (Juliana) is a private corporation operating in the Rural Municipality (R.M.) of Springfield, Manitoba. The office and processing facility are located at 355 Transport Road in the Gunn Road Industrial Park, where Juliana processes animal offal into pet treats. This Environment Act Proposal (EAP) is submitted to support an application to obtain Manitoba Conservation and Water Stewardship approval and an operating licence under the *Environment Act*.

The parcel of land owned by Juliana is designated for heavy industrial use, which includes manufacturing, processing and storing goods or materials. Lands immediately adjacent to the site are also zoned for medium to heavy industrial uses. No land use changes will be required as a result of the works described in this EAP.

As a result of its processes, Juliana produces approximately 38 m³ of wastewater per day which is stored in an on-site wastewater holding tank. The holding tank is pumped out three times per day and hauled to the R.M. of Springfield's wastewater treatment lagoon. De-sludging and degreasing is carried out by a third party as required. New wastewater treatment equipment has been purchesed by Juliana which will be used to pre-treat the wastewater before hauling to the lagoon. The pre-treatment system consists of screening followed by dissolved air flotation. Sludge from the process will be dewatered in a plate filter press.

The Juliana facility has operated on this site since 1999 and there are no adverse environmental effects anticipated as a result of the continued operation of the facility.



Table of Contents

1.0 2.0	INTRODU SITE DES	ICTION ICRIPTION	1 2
	2.1	Location	2
	2.1.1	Certificate of Title	2
	2.1.2	Mineral Rights	2
	2.1.3	Current Land Use	2
	2.2	Existing Building	2
	2.3	Operation	4
	2.3.1	History	4
	2.3.2	Current Process Overview	4
	2.3.3	Facility Inspections and Licensing	5
	2.3.4	Process Modifications	5
	2.3.5	Operation and Classification of Wastewater Treatment Equipment	6
3.0	DESCRIP	TION OF ENVIRONMENT AND ENVIRONMENTAL EFFECTS	7
<u>3.0</u>	DESCRIP 3.1	TION OF ENVIRONMENT AND ENVIRONMENTAL EFFECTS Regional Context	
<u>3.0</u>			7
<u>3.0</u>	3.1	Regional Context	7
<u>3.0</u>	3.1 3.1.1	Regional Context	7
3.0	3.1 3.1.1 3.2	Regional Context <i>Climate</i> Terrestrial Environment	
<u>3.0</u>	3.1 3.1.1 3.2 3.2.1	Regional Context <i>Climate</i> Terrestrial Environment <i>Physiographic Setting</i>	
<u>3.0</u>	3.1 3.1.1 3.2 3.2.1 3.2.2	Regional Context <i>Climate</i> Terrestrial Environment <i>Physiographic Setting</i> <i>Soils and Agriculture</i>	
<u>3.0</u>	3.1 3.1.1 3.2 3.2.1 3.2.2 3.2.3	Regional Context <i>Climate</i> Terrestrial Environment <i>Physiographic Setting</i> <i>Soils and Agriculture</i> <i>Vegetation</i>	
<u>3.0</u>	3.1 3.1.1 3.2 3.2.1 3.2.2 3.2.3 3.2.3 3.2.4	Regional Context <i>Climate</i> Terrestrial Environment <i>Physiographic Setting</i> <i>Soils and Agriculture</i> <i>Vegetation</i> . <i>Wildlife</i>	
<u>3.0</u>	3.1 3.1.1 3.2 3.2.1 3.2.2 3.2.3 3.2.4 3.2.5	Regional Context <i>Climate</i> Terrestrial Environment <i>Physiographic Setting</i> <i>Soils and Agriculture</i> <i>Vegetation</i> . <i>Wildlife</i> <i>Species of Conservation Concern</i> .	



	3.4	Air	10
	3.5	Noise	10
	3.6	Waste	10
	3.7	Heritage Resources	11
	3.8	Socioeconomics	11
4.0	MITIGATI	ON AND RESIDUAL EFFECTS	12
	4.1	Chemical Storage	12
	4.2	Monitoring	12
	4.2.1	Current Practices	
	4.2.2	Proposed Monitoring Regime	
5.0	DECOMM	IISSIONING	13
<i>6.0</i>	LIMITATI	ONS	13

Appendices

 B Wastewater Sampling Analysis C Facility Classification Form D Manitoba Conservation Correspondance 	A	Land and Mineral Rights Title
	В	Wastewater Sampling Analysis
D Manitoba Conservation Correspondance	С	Facility Classification Form
	D	Manitoba Conservation Correspondance

References

Figures

Table 2:

Figure 1:	Satellite view of 355 Transport Road (highlighted) – Juliana Manufacturing facility (photo courtesy of Google Maps, accessed November 04, 2014)
Figure 2:	Wastewater Pre-Treatment System – Schematic Flow Diagram
Tables	
Table 1:	Rinse Process

Climate Normals Summary for Winnipeg Richardson International Airport, Manitoba (1989-2010)¹ 8



INTRODUCTION

1.0

Juliana Manufacturing Ltd. (Juliana) is a pet treat manufacturer located in the Rural Municipality (R.M.) of Springfield in the Gunn Road Industrial Park. The facility processes raw animal offal into dog treats; the most common products being dehydrated pig ears and large bones. Approximately 10,000 kg of raw product is processed in an average week. As a result of the processes employed, the Juliana facility generates approximately 38 m³ of wastewater per day. Juliana has recently purchased a wastewater treatment system from Ellis Corporation to pretreat the wastewater produced at the facility before hauling to the Springfield lagoon. Juliana staff will operate the wastewater treatment system.

The Juliana facility has been operating since 1999 without an Environmental Act Licence. According to the Classes of Development Regulation M.R. 164/88, both pet treat manufacturing and wastewater treatment facilities are classified as Class 1 developments and therefore require licensing under the Environment Act through Manitoba Conservation and Water Stewardship (CWS). As requested by CWS in a letter to Juliana dated August 5, 2014, this Environment Act Proposal (EAP) has been developed to support an application for an operating licence for the entire Juliana manufacturing facility, including the ongoing wastewater treatment upgrades.

DILLO



2.0 SITE DESCRIPTION

2.1 Location

2.1.1 Certificate of Title

The Juliana facility is located at 355 Transport Road in the R.M. of Springfield. The land (SW1/4 15-11-4E, Block 4 Lot 6 Plan 35572) for this facility was originally purchased in 1999. A Certificate of Title for the property is included in **Appendix A**.

2.1.2 Mineral Rights

According to correspondence with the Crown Lands and Property Agency, the mines and mineral and sand and gravel rights were transferred with surface title. A copy of correspondence related to subsurface rights is included in **Appendix A**.

2.1.3 Current Land Use

The existing Juliana facility is located west of PTH 101 (Perimeter Highway) in the Gunn Road Industrial Park, which is zoned MG-1 for general industrial under the RM of Springfield *Zoning By-Law No. 08-01* and as medium to heavy industrial uses according to the R.M. of Springfield *Development Plan By-Law*. The parcel of land owned by Juliana (355 Transport Rd.) is zoned "M2-Heavy Industrial" under the *Springfield Town Planning Scheme, 1959*. Permitted uses of land include manufacturing, processing and storing goods or materials. No land use changes will be required as a result of the works described in this EAP.

Lands immediately adjacent to the site are also zoned for medium to heavy industrial uses. Neighbouring industrial uses include car restoration and sales, spray polyurethane foam and roofing, freight trucking, and industrial equipment servicing. Lands in the Gunn Road Industrial Park have been used for heavy industry since at least 1959.

2.2 Existing Building

The existing building is approximately $1,115 \text{ m}^2$ with an additional 280 m² of refrigerated and nonrefrigerated container storage space. The process building and storage units account for approximately half the site footprint, while the other half of the site is primarily a compacted gravel surface used for parking and truck turnaround. A satellite image of the site and facility are shown in **Figure 1**.



FIGURE 1: SATELLITE VIEW OF 355 TRANSPORT ROAD (HIGHLIGHTED) – JULIANA MANUFACTURING FACILITY (PHOTO COURTESY OF GOOGLE MAPS, ACCESSED NOVEMBER 04, 2014)

There are no changes proposed to the structure of the existing facility. Currently the facility contains refrigerated storage containers, a rinsing drum, three dehydrators with variable frequency drive (VFD) controlled blowers, open work areas, a finished product storage area, staff washrooms, and office space. A new wastewater pre-treatment system will be installed inside the existing facility to pre-treat wastewater on-site. The existing wastewater holding tank is located underground, beneath the parking lot at the south end (front) of the building. The heating at the facility is provided through a combination of natural gas heaters and electric baseboard heaters. The dehydrators are heated with natural gas. Two private, on-site wells provide potable water and process water to the facility.



2.3 Operation

2.3.1 History

The Juliana manufacturing started operating at 355 Transport Rd. in 1999. The facility was expanded in 2002 to increase operating capacity. Installation of the wastewater pre-treatment system is currently ongoing and is expected to be completed by January 2015.

2.3.2 Current Process Overview

The Transport Road facility houses the entire production process; from collection of raw materials to production of finished goods. The facility operates 10 hours per day, five to six days per week, depending on the product run. Generally the process follows three main steps; thaw/rinse, dehydrate, and pack/ship. Deliveries of frozen animal offal (raw product) are received at the facility by transport truck approximately four times per week. The raw product is transferred to refrigerated (freezer) storage for preservation until it is used in production.

Thaw/Rinse

The frozen raw product is placed into a rinse drum where it undergoes a step-wise rinse process. The rinse process is detailed on **Table 1**. The second and third rinses are customized based on the characteristics of the raw product and the requirements of the finished product. Water is sourced from an on-site private well and the wastewater is collected and conveyed from the rinse drum directly to the wastewater storage tank via under slab piping.

Rinse Cycle	Purpose	Rinsing Agent			
First	Thaw	Hot Water			
Second (optional)	Hair Removal	Water + Sodium Sulphide (NaSO ₂)			
Second (optional)	Meat/Fat Stripping	Water + Caustic Soda (NaOH)			
Third (optional)	Disinfection	Water + Hydrogen Peroxide (H_2O_2)			
Fourth	Final Rinse	Water			

TABLE 1: RINSE PROCESS

Following the final rinse, a liquid mould-inhibitor coating is applied to the product while it is still in the rinse drum. The food safe mould inhibitor includes the following ingredients: water, propylene glycol, tics gum, citric acid, potassium sorbate and liquid smoke. Once the mould inhibitor is applied, the product is removed from the rinse drum and moved into the dehydrators with an electric forklift.

Dehydrate

The dehydrators use low heat and high airflow to dehydrate the product over a cycle time of 24 and 48 hours depending on the product. The temperature within the dehydrators vary during the dehydration process, reaching a maximum of $94^{\circ}C$ ($200^{\circ}F$) at the end of the dehydration cycle. Airflow during the dehydration process is also variable. The blowers are controlled by VFDs with specific time and airflow programming for different types of product. During the initial drying phase,



the airflow runs at the maximum exhaust rate of 2360 L/s (5000 CFM). Over the course of up to 14 hours, the airflow gradually decreases to 95-236 L/s (200-500 CFM) (natural convection rate of heated air through the dehydrators). Humid air from the dehydrators is vented directly to the environment. The dehydrators are used for an average of 15 cycles per month.

Pack/Ship

Once the dehydration process is complete, the product is removed from the dehydrators and packed in bulk for transport. During regular production, product is shipped one to three times per week by semi-trailer.

At the end of each daily shift, the raw and rinsed product handling areas in the production facility are washed down with a disinfecting and cleaning agent (Eco Lab Foam Force LP).

Wastewater

The manufacturing process produces approximately 38 m³ of wastewater per day which is heavily loaded with animal solids, fats, oils and grease (FOG), and biochemical oxygen demand (BOD). Sample characteristics of the wastewater as sampled by the R.M. of Springfield in November of 2013 are summarized in **Appendix B**. Wastewater from the rinsing process, facility maintenance, and the on-site washroom currently drains to an in-ground holding tank which is located on the Juliana property. In the wastewater holding tank, FOG is allowed to rise to the top while sludge settles on the bottom. The wastewater is collected by a third-party sewage hauler three times daily and is taken to the R.M. of Springfield lagoon for disposal. During regular daily pumping, only wastewater from the middle of the tank is removed, leaving the FOG and sludge to collect in the tank. De-sludging and degreasing of the tank is performed by a separate pumping company on an as-needed basis; approximately 3 times per year. Disposal of this sludge and FOG is carried out by the pumping company.

2.3.3 Facility Inspections and Licensing

The Juliana manufacturing facility is inspected annually by the Canadian Food Inspection Agency (CFIA) on behalf of the United States Department of Agriculture (USDA). The facility also operates under the Hazard Analysis Critical Control Point (HACCP) and Canadian Good Manufacturing Practices (GMP) guidelines. Juliana does not currently have an operating license under the Environment Act. This proposal is intended to provide an operating license as a Class 1 Development under the Environment Act.

2.3.4 Process Modifications

Juliana has recently purchased a wastewater treatment system to pretreat the wastewater produced at the facility before hauling to the Springfield lagoon. The purpose of the pre-treatment system is to decrease the organic loading to the Springfield lagoon and ultimately reduce water usage through treated water reuse.

A schematic flow diagram of the wastewater pre-treatment system is shown in **Figure 2**. Water from the rinse drum will be pumped through a side-hill screen before the pre-mix and equalization basin. In the pre-mix and equalization basin, the wastewater is mixed and chemicals are dosed to adjust pH and condition the wastewater for the dissolved air floatation (DAF) treatment. After the chemical dosing and mixing, the conditioned wastewater will enter the DAF basin. Scum and sludge will be separated from the clarified effluent in the DAF unit. The clarified effluent will flow



into the existing wastewater holding tank to be hauled to the Springfield lagoon. The screenings from the side-hill screen will be collected and sent to the Rothsay facility in Winnipeg for recycling. Sludge and scum from the DAF unit will be directed into a plate filter press unit for dewatering. Dewatered cake will be bagged and disposed of in a dumpster to be hauled to the municipal landfill. Product descriptions/specifications for the wastewater pre-treatment equipment are available upon request.

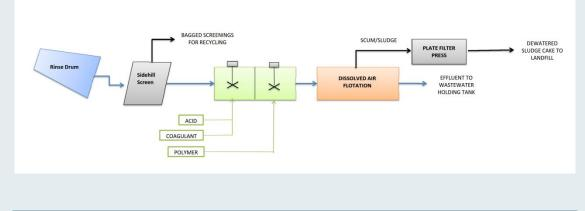


FIGURE 2: WASTEWATER PRE-TREATMENT SYSTEM - SCHEMATIC FLOW DIAGRAM

Only water from the rinse drum will be sent to the wastewater pre-treatment system. Wastewater produced in the on-site employee washroom and facility wash water will continue to flow directly to the wastewater holding tank.

Based on the treatment efficiency of the wastewater pre-treatment system, there may be potential for reuse of a portion of the clarified effluent as process water in the production line or as facility wash water. However, initial operations will require all wastewater to continue to be hauled to the R.M of Springfield lagoon. On-site water reuse has the potential to reduce water usage and overall wastewater volume production at the Juliana facility. The feasibility of this water reuse will be assessed once the wastewater pre-treatment system is operational and the process is optimized.

2.3.5 Operation and Classification of Wastewater Treatment Equipment

The wastewater pre-treatment system will be a Class 1 wastewater treatment system as per the attached facility classification form (**Appendix C**). A licensed operator will be on staff at the Juliana facility to operate and maintain the wastewater pre-treatment system. Ellis Corporation will commission the system and provide an operation and maintenance manual with associated training to the Juliana staff.



3.0

DESCRIPTION OF ENVIRONMENT AND ENVIRONMENTAL EFFECTS

The land in the Gunn Road Industrial Park, including the parcel owned by Juliana, has been used by medium and heavy industry since at least 1959. The existing environment is heavily disturbed and no new environmental impacts are anticipated as a result of Juliana's continued operations. The intent of adding the wastewater pre-treatment system to the existing Juliana process is to reduce organic loading to the Springfield lagoon. No significant environmental effects or potential effects to wildlife, fisheries, surface and ground water, forestry, heritage resources, and social and economic conditions are expected due to the continuing operation of the Juliana facility.

3.1 Regional Context

The project site is situated in the Winnipeg Ecodistrict, within the eastern portion of the Lake Manitoba Plain Ecoregion of the Prairies Ecozone. The Lake Manitoba Plain Ecoregion stretches from the border with the United States in the South to Dauphin Lake in the North, forming part of the Grassland Transition Ecoclimatic Region. The Winnipeg Ecodistrict lies along the southwestern shore of the south basin of Lake Winnipeg. It extends from the border of with the United States to 50° 30'N (Agriculture and Agri-Food Canada, 1998).

The Gunn Road Industrial Park is located at the eastern edge of the R.M. of Springfield and within the Winnipeg perimeter highway. While the eastern portion of the municipality is largely rural, the area within the perimeter is highly industrialized.

3.1.1 Climate

The climate of the Lake Manitoba Plain Ecoregion is characterized by some of the warmest and most humid weather in the Canadian prairies including short, warm summers and long, cold winters (Agriculture and Agri-Food Canada, 1998).

Environment Canada has collected climate data for several areas within Canada, including providing climate normals from 1981 to 2010. The nearest Environment Canada weather reporting station with detailed climate information is located at the Winnipeg Richardson International Airport. This station is located at Latitude 49°55' N and Longitude 97°14' W at an elevation of 238.7 m above sea level. **Table 2** summarizes the Canadian Climate Normals data from 1989 to 2010 for the Winnipeg Richardson International Airport (Government of Canada, 2014).

The Winnipeg Ecodistrict soil climate ranges from cool, subhumid Boreal to moderately cold, subhumid-humid Cryoboreal (Agriculture and Agri-Food Canada, 1998). The daily average temperature for the Winnipeg Ecodistrict is 2.4°C and the average growing season is 183 days. The mean daily temperature in January is -18.7°C while in July the mean daily temperature is about 19.8°C. The mean annual precipitation is about 504.4 mm, of which about three-quarters falls as rain and one-quarter falls as snow. Precipitation varies greatly on a yearly basis and is highest from late spring through summer. The average annual moisture deficit is nearly 200 mm (Government of Canada, 2014).



MANITOBA (1989-2010)													
Parameter	Jan	Feb	Mar	Apr	Мау	Jun	Jul	Aug	Sep	Oct	Nov	Dec	Year
Daily Average Temperature (°C)	-16.4	-13.2	-5.8	4.4	11.6	17.0	19.7	18.8	12.7	5.0	-4.9	-13.2	3.0
Daily Maximum (°C)	-11.3	-8.1	-0.8	10.9	18.6	23.2	25.9	25.4	19.0	10.5	-0.5	-8.5	8.7
Daily Minimum (°C)	-21.4	-18.3	-10.7	-2.0	4.5	10.7	13.5	12.1	6.4	-0.5	-9.2	-17.8	-2.7
Rainfall (mm)	0.2	2.7	9.7	19.2	54.1	90.0	79.5	77.0	45.5	32.7	6.9	1.5	418.9
Snowfall (cm)	24	12	16	11	3	0	0	0	0	5	20	23	114
Precipitation (mm)	19.9	13.8	24.5	30.0	56.7	90.0	79.5	77.0	45.8	37.5	25.0	21.5	521.1
Windspeed (km/h)	17.4	16.9	18.0	18.5	18.4	16.3	14.6	15.4	16.9	18.0	17.9	17.4	17.1
Most Frequent Direction	S	S	S	S	S	S	S	S	S	S	S	S	S

TABLE 2: CLIMATE NORMALS SUMMARY FOR WINNIPEG RICHARDSON INTERNATIONAL AIRPORT, MANITOBA (1989-2010)¹

¹Environment Canada, 2012

3.2 Terrestrial Environment

3.2.1 Physiographic Setting

The project site is located in the central lowland of the Red River Plain. Topographically, it is smooth with slopes ranging from level to gently sloping (<2%). The Gunn Road Industrial Park area is graded flat and drained with open ditches.

According to *Terrestrial Ecozones, Ecoregions, and Ecodistricts of Manitoba,* soils in the area have been characterized as imperfectly drained Gleyed Humic Vertisol and Gleyed Vertic Black Chernozems and poorly drained Gleysolic Humic Vertisols and Humic Greysols. Sediments are typically calcareous, clayey glaciolacustrine sediments (Agriculture and Agri-Food Canada, 1998). The physiographic setting at the site has been heavily disturbed by industrial development over the course of more than 50 years. No further impacts are anticipated based on continued operation at the Juliana facility as there are no discharges to the surrounding land from the operations.

3.2.2 Soils and Agriculture

Soil materials in the vicinity of the site are classified as Class 3 soils that have moderately severe limitations for arable agriculture. The soils directly on the site and within the vicinity of the site have been disturbed by industrial development and are neither suitable nor available for agricultural purposes.



3.2.3 Vegetation

Historically, vegetation in the Winnipeg Ecodistrict included tall prairie grass, meadow prairie grass, and meadow grass communities. Trees that are native to the area include bur oak, trembling aspen, snow berry, hazelnut, red-osier dogwood, white elm, basswood, cottonwood, Manitoba maple, green ash, willow, ferns and associated herbaceous plants. Because of the land uses in the vicinity of the project site, native vegetation has been removed by previous development. Potential environmental effects to vegetation as a result of works at the Juliana facility are not anticipated.

3.2.4 Wildlife

The characteristic mammals of the Lake Manitoba Plain Ecoregion include significant waterfowl, white-tailed deer, coyote, rabbit and ground squirrel (Agriculture and Agri-Food Canada, 2013). The Canada Land Inventory classifies the land around the project site as Class 5, which has moderate limitations for the production of ungulates (Natural Resources Canada, 1972). The area immediately surrounding the project site has been disturbed as a result of industrial development and significant transportation infrastructure, and therefore provides poor wildlife habitat. Potential environmental effects to wildlife as a result of works at the Juliana facility are not anticipated.

3.2.5 Species of Conservation Concern

Undisturbed areas of native vegetation have greater potential to support species of conservation concern, which may include species protected under federal and/or provincial legislation. There are no undisturbed areas of native vegetation within the vicinity of the project site. A screening of the MBCDC database in October 2014 indicated that there were no known occurrences of species of concern within the property and the project site. Chris Friesen, a Biodiversity Information Manager at the Manitoba Conservation Data Centre, also stated there were no recorded occurrences of rare species within the vicinity of Juliana's facility as of October 2014. A copy of the response is provided in **Appendix D**. No adverse effects to species of conservation concern are anticipated.

3.3 Aquatic Environment

3.3.1 Geology and Hydrogeology

The Winnipeg region sits upon stable bedrock consisting of limestones, dolomites, and calcareous shales. Periods of continental glaciations across the northern part of North America deposited the layer of till that presently overlies the bedrock in the Winnipeg area. Meltwater from the last retreating glacier formed Glacial Lake Agassiz. Lake Agassiz existed in Winnipeg until about 8,000 years ago and the sediments deposited in the lake form the Agassiz clay deposits in the Winnipeg area. Weathering of the Agassiz clay deposits, combined with depositions from periodic flooding of the Red and Assiniboine Rivers, resulted in the deposits, which include surface soils of the Winnipeg area.

The hydrogeological conditions in the City of Winnipeg are controlled by three main lithologic units. The upper unit consists of glaciolacustrine clay deposits with occasional silt horizons that contain variable shallow "perched" water table conditions created by infiltration of surface waters. A complex till zone with intertill sand and gravel deposits underlies the clays. The bedrock is



composed of carbonate deposits and occurs at a depth of approximately 25 m regionally. The bedrock aquifer is confined with the dominant groundwater flow direction towards the centre of the Winnipeg draw down cone near the confluence of the Red and Assiniboine Rivers.

Toward the northeast of the Winnipeg Area, where the Gunn Road Industrial Park is located, there are small, sand and gravel aquifers that provide limited amounts of groundwater (Agriculture and Agri-Food Canada, 1998). The Juliana facility, along with the many of the other businesses in the Gunn Industrial Park, uses this groundwater as the water source for process and potable water. Groundwater is accessed through two private wells on the Juliana property. There are no discharges of water or waste to the surrounding environment from the Juliana facility therefore continued operation of the Juliana facility is not expected to impact the groundwater in the area.

3.3.2 Surface Water

Air

Surface water in the Gunn Road Industrial Park is drained to the Cordite Ditch which flows northwest to a municipal holding pond and then continues along Bunn's Creek to the Red River. The Cordite ditch is a part of a larger stormwater management network; connecting the retention ponds in Kilcona Park and Harbour View and the All Seasons retention pond. The lands along the Cordite ditch became part of a municipal trail system in the City of Winnipeg and are therefore maintained in a more natural state for recreational purposes. Bulrushes and other emergent plants grow along the banks of the ditch and provide habitat for waterfowl, hawks, and smaller predatory mammals such as foxes and skunks. There is no outdoor storage of product that could result in contaminated runoff from the site and there is no process water discharge from the Juliana facility to land or water; therefore no impacts to surface water are anticipated.

3.4

Humid air is discharged from the dehydrators during the product drying process. There are no known contaminants present in the dehydrator air flow. During the initial drying stages, a noticeable odour similar to cooking meat is present in the immediate area of the facility; however, to date Juliana has not received any odour complaints.

3.5 Noise

The City of Winnipeg's Neighbourhood Liveability By-law (2011) restricts industrial noise emissions within 150 m of residential developments. As the nearest residences are located over 500 m to the south, off-site noise impacts are not considered to be of concern.

3.6 Waste

Current operations produce wastewater which is hauled to the R.M. of Springfield lagoon and nonhazardous solid waste products, including plastics, paper, discarded product, and other manufacturing wastes. The solid waste is collected in a typical auto bin type dumpster and is hauled off-site for disposal in a licensed landfill by a third party contractor.

The future operation of the wastewater pre-treatment system, including the side-hill screen and plate filter sludge press, will create two additional waste streams: a screenings stream and a dewatered sludge cake stream. The screenings will be primarily fat and meat that have been dislodged from the product during rinsing. The screenings will be bagged and stored in a bin for



regular collection and recycling by Rothsay Winnipeg. This beneficial reuse of the screenings is an improvement over the current process where these solids collect in the sludge and scum layer in the wastewater storage tank and are eventually landfilled.

The dewatered sludge cake produced from the plate filter press will be bagged and landfilled. This process is similar to the existing operation previously described except the dewatered sludge volume will be significantly reduced compared to the wet volume currently drawn periodically from the wastewater storage tank. Actual volume of sludge produced from the wastewater pre-treatment and sludge dewatering process will be variable (based on product type and treatment performance), but it is estimated that approximately 0.5 m^3 of dewatered sludge cake at 30% solids content will be produced per day during regular operation.

The addition of the wastewater pre-treatment system is expected to significantly improve the quality of wastewater hauled to the Springfield lagoon with respect to solids loading, organic loading, and overall wastewater volume. The final quality of the treated effluent is projected to be a minimum BOD reduction of 70% and FOG reduction of 80%. If disinfected effluent reuse is found to be feasible, the effect of this practice will be to reduce the volume of wastewater shipped off-site from the facility.

3.7 Heritage Resources

There is no construction proposed at the Juliana site. The site is located in an existing industrial park. Therefore, there are no impacts to heritage resources are anticipated as a result of the continued operation of this facility.

3.8 Socioeconomics

Juliana has been operating since 1999 and is located on existing industrial lands in the R.M. of Springfield. Juliana plays a positive role in the local, regional and provincial economy through direct and indirect employment. Currently, Juliana manufacturing supports a staff of approximately 10 full-time employees. The addition of a wastewater treatment system will require hiring or training a Class 1 operator, which is a skilled position. It is anticipated that the employment resulting from operations at Juliana will continue to have a positive socio-economic impact in the area.



4.0 MITIGATION AND RESIDUAL EFFECTS

4.1 Chemical Storage

Chemicals used in the production process are detailed in **section 2.3.2**. The caustic soda and sodium sulphide are used in dry pellet form and are stored in single use bags away from sources of heat and moisture. The hydrogen peroxide and mould inhibitor are stored in closed, bulk liquid containers on spill containment bases. Petroleum based chemicals, flammable liquids, or other hazardous chemicals are not used at the Juliana facility.

The wastewater pre-treatment system will require the use of additional chemicals at the facility; hydrochloric acid (for pH control), poly aluminum chloride, and a proprietary anionic flocculant called Superfloc 4818. All chemicals will be stored in bulk liquid form; in sealed drums or totes. Separate spill containment bases will be provided for each chemical. By ensuring physical containment and separated storage of the products, the possibility of chemical incompatibility or spills resulting in environmental impacts and the area of potential impacts is minimized.

4.2 Monitoring

4.2.1 Current Practices

No regular soil, air, or water quality monitoring programs are in place at the Juliana facility.

4.2.2 Proposed Monitoring Regime

Wastewater quality monitoring will be performed according to the requirements of the receiving facility; in this case the R.M. of Springfield lagoon. It is anticipated that annual wastewater quality analysis will be required. Additional monitoring is not proposed at this time.



5.0 **DECOMMISSIONING**

No decommissioning of the Juliana facility is planned. If decommissioning of Juliana should be required at some future time, site decommissioning would be undertaken in a manner consistent with up-to-date environmental standards and legislation, as well as a consideration of the intended future use(s) at the site.

At least three months prior to decommissioning, Juliana would inform CWS of its intent to shut down operations at the site. Based on the consideration of the intended future uses(s) of the site, Juliana would develop a detailed closure plan for the facility in consultation with CWS and other affected stakeholders.

6.0 LIMITATIONS

This report was prepared by Dillon Consulting Limited for the sole benefit of Juliana Manufacturing Limited. The material in this report reflects Dillon's best judgement in light of the information available to Dillon at the time of preparation. Dillon accepts no responsibilities for damages, if any, suffered by any third party as a result of decisions made or actions based on this report.

Respectfully submitted,

Dillon Consulting Limited

Francesco Zurzolo, M.Sc., E.I.T. Project Manager

Dennis Heinrichs, P.Eng., M.Sc. Senior Technical Review



References

- Agriculture and Agri-Food Canada. (1998). Terrestrial Ecozones, Ecoregions and Ecodistricts of Manitoba: An Ecological Stratification of Manitoba's Natural Landscapes.
- Agriculture and Agri-Food Canada. (2013, 10 16). National Ecological Framework. Retrieved October 15, 2014, from Lake Manitoba Plain: http://ecozones.ca/english/region/162.html
- *Agriculture and Agri-Food Canada. (2013, January 09).* National Ecological Framework for Canada. Retrieved October 20, 2014, from:

http://atlas.agr.gc.ca/agmaf/index_eng.html#context=nefcen_en.xml&extent=-321773.89207984,22094.811516994,-2951.147577945,179257.22664905&layers=place37M,place 25M,place15M,place5M,place1M,place500K,place250K;ecopr ovince;ecoregion;ecodistrict;rivers25M,ri

Government of Canada. (2014, May 15). Climate. Retrieved October 15, 2014, from Canadian Climate Normals 1981-2010 Station Data: http://climate.weather.gc.ca/climate_normals/results_1981_2 010 e.html?stnlD=3698&autofwd=1

Natural Resources Canada. (1972, January 1). Land Capability for Ungulates. Retrieved October 15, 2014, from Canada Land Inventory: http://geogratis.gc.ca/api/en/nrcan-rncan/esssst/fbf9108e-74a4-57b9-b6d7-9ec01b02dcd1.html

City of Winnipeg. March 8, 2008. The City of Winnipeg Zoning Bylaw 200/06. Available at:

<u>http://www.winnipeg.ca/ppd/bylaws/Bylaw200/By-</u> <u>law_200.2006.htm</u>. Accessed on November 4, 2014.



Appendix A Land and Mineral Rights Title





Sunstrum, Mary <msunstrum@dillon.ca>

355 Transport Road - Mines and Mineral Rights

Little, Karen (CLPA) <Karen.Little@gov.mb.ca> To: "Sunstrum, Mary" <msunstrum@dillon.ca> Wed, Oct 22, 2014 at 3:58 PM

Mary – according to The Crown Land Registry System this date:

SW 15-11-4 EPM – The Dominion of Canada originally granted this ¼ section to Adam Black in January 1897 along with the mines & minerals and sand & gravel. The Crown kept no interests.

• According to Title 1668370/1 there are no exceptions therefore ownership remains the same as when the land was originally granted therefore the mines & minerals and sand & gravel continue to be with this surface title.

Sincerely,

Karen Little

Supervisor of Crown Lands Registry

Crown Lands and Property Agency

308 - 25 Tupper Street North

Portage la Prairie MB R1N 3K1

P 204-239-3805 F 204-239-3560

Toll Free 1-866-210-9589

karen.little@gov.mb.ca



An Agency of the Manitoba Government

The information contained in this e-mail and all attachments is confidential and is for the sole use of its intended recipient. It may not be disclosed to or used by anyone other than the addressee. If received in error, please contact the sender by return e-mail and delete this e-

mail and all attachments from your system.

Le présent courrier électronique (courriel) et les documents qui y sont attachés peuvent contenir de l'information confidentielle; ils s'adressent exclusivement au destinataire mentionné ci-dessus et nulle autre personne ne doit en prendre connaissance ni les utiliser ou les divulguer. Si vous recevez le présent courriel par erreur, veuillez en aviser l'émetteur immédiatement par courrier électronique et le détruire avec les documents qui y sont attachés.

From: Sunstrum, Mary [mailto:msunstrum@dillon.ca]
Sent: October-22-14 2:08 PM
To: Little, Karen (CLPA)
Subject: Re: 355 Transport Road - Mines and Mineral Rights

[Quoted text hidden]



C2T-17-2002 09:03AM FROM-PITBLADO

PITBLADO

+12049570227 T=615 P.001 Commodity Exchange Lower 2500 – 360 Main Street F Winnipeg, Manitoba, Canada, R3C 4H6 E-m

.001 F-283 181, (204) 950-0505 Fax: (204) 957-0227 E-mail: film@pitblado.com

Fax Transmission

Name	Firm	City	Telephone	Fax
John van der Meulen	Juliana Manufacturing	Winnipeg	668-9989	668-9943
3				
5				
			Direct Line:	956-3547
From: Murray W. Froe	ese		Direct Line.	900-0047

Message:

ţ

ł

PERSONAL & CONFIDENTIAL

Please see attached documents.

This Transmission is subject to solicitor/client privilege and contains confidential information intended only for the person(s) named above. If the reader is not the intended recipient or the agent thereof, you are hereby notified that any dissemination, distribution or copying of this facsimile is strictly prohibited. If you have received this facsimile in error, please notify us immediately and return the original facsimile to our office by mail at our expense. Thank you.

If you experience any problems, please call (204) 956-0560, ext. 600 as soon as possible.



Rural Municipality of Springfield

P.O. Box 219 628 Main Street Oakbank, Manitoba ROE 1JO Phone (204) 444-3321 Fax (204) 444-2137

October 17, 2002

VIA FAX 948-2089

Office of the Fire Commissioner Dennis Beacham P.Eng 508 Norquay Building 401 York Ave Winnipeg, Manitoba R3C 0P8

Attn.: Mr. Beacham

Re: Addition to the existing Juliana Manufacturing Building DX 2002/42 SW ¼ 15-11-4E, Lot 6 Block 4 Plan 35572, # 355 Transport Rd Roll 71068

Mr. John Vander Meulen of Juliana Manufacturing submitted plans for the construction of an addition to the existing F2 Industrial Building located on Lot 6 Block 4 Plan 35572 within the SW ¼ 15-11-4E on 355 Transport Rd. This parcel is zoned "M2" Heavy Industrial District under the Springfield Town Planning Scheme 1959. I would like to thank Mr. John Vander Meulen of Juliana Manufacturing and Mr. Murray Froese of Pitbiado Barristers and Solicitors for the information pertaining to the agreement between the purchaser and the developer.

This letter is to advise you that this complies with the zoning regulation for this area.

Conditions of the Development Permit are as follows:

1. Approval for a building permit from the Office of the Fire Commissioner

Rural Municipality of Springfield

Dan Doucet, C.E.T. Development Officer

p.c. Mr. John Vander Meulen, Juliana Manufacturing VIA FAX 668 - 9943 p.c. Mr. Murray Froese, Pitbiado Barristers and Solicitors VIA FAX 957 - 0227

668 - 9943

+12049570227

2500 - 360 Main Street Winnipeg, Manitoba Canada R3C 4H6

Tel. (204) 956 0560 Fax (204) 957 0227 E-mail firm@pitblado.com

Reply to: Murray W. Froese Direct (204) 956 3547 froese@pitblado.com

File No. 27994/3

Sent by Fax

October 16, 2002

Rural Municipality of Springfield Oakbank, MB R0E 1J0

BIA

BARRISTERS & SOLICITORS

Attention: Mr. Dan Doucet

Dear Sir:

Re: Juliana Manufactoring Ltd.

Further to our discussions concerning this matter enclosed herewith please find the copy of the Offer to Purchase wherein Juliana purchased the subject property from the developer, Mr. McDonald. You will note that the offer is specifically subject to the condition that "the Purchaser can operate a pet food manufacturing business". On the back of the Offer to Purchase which we also fax, we note that there is a specific reference to the fact that the offer is "subject to Agriculture Canada approving import of raw pig ears from the United States. Arrangements with AG Canada must be satisfactory to Purchaser". We understand that all of those conditions were met and the property was purchased and the building was subsequently constructed.

We note in particular that there is no prohibition under the subdivision agreement with respect to the manufacturing of pet treats which is in fact the business of Juliana Manufacturing.

Should there be any difficulty with this matter please do not hesitate to contact the writer.

Yours very truly,

PITBLADO

per:

ORIGINAL SIGNED BY

Murray W. Froese MWF/co

Enclosure cc: Juliana Manufactoring Ltd. Attention: John van der Meulen

666267\01\27994,3

OCT-17-2002 09:03AM FROM-PITRIADO +12049570227 T-615 P.003/010 F-283 OFFER TO PURCHASE REAL ESTATE ENNET _of the_ MANUFACTURING BUSINE in the Province of Manitoba,____ hereby offer and agree to purchase through_______ (Broker's Nume) as agent for the Vendor, the land and premises known as LOT 6, BLOCK 4 PLAN 355 72 clear of all encumbrances and encroachments unless hereinafter stated, and subject to the property being in et addres or legal descripts or both. compliance with all existing building restrictions, at and for the price of \$ 24,000,000 payable as follows: A deposit of \$. / 000 - 00 - To be applied towards the cash payment on this Offer (to be refunded if this offer is not accepted) on or before possession and A further cash payment of \$____ adjustment date PAYMENT The balance as follows:____ ON DATE **Total Purchase Price** All Adjustments of taxes, rentals, insurance premiums and any other adjustments to be made as of 192 Possession date, There is a second of the second of t The purchase price to include electric light fixtures, heating and plumbing fixtures as installed, screen windows and doors now on the premises which are clear of all encumbrances except. NA Any promise, undertaking or guarantee made by the Broker or salesman must be attached to and form no promite. dertaking of part of this offer. (If no promise or guarantee - State none.), Nox E The property, until date of possession, shall remain at the risk and responsibility of the Vendor. uarantee -In signing this agreement I rely entirely upon my personal inspection and knowledge of the property independent of any representation made by or on behalf of the owner. This agreement, when accepted by the owner, shall constitute a binding contract of purchase and sale, and time shall, in all respects be of the I hereby make a cash deposit ofS______ in trust on account of this purchase payable to the the said agents, which deposit is to be returned to me without deduction or interest if the Vendor does not ____day of___ accept this offer by the_____ neert date After the offer has been accepted by the Vendor the deposit shall become part of the purchase price and shall be held by the vendor's agent, in trust, for the Vendor to be paid over to him when he carries out his obligation under this agreement, but to be returned to me should he fail to do so. Should 1/We fail to comply with the terms of this offer, the Vendor may (at his option) cancel this agreement and retain the deposit as liquidated damages and not as a penalty, or take what other remedies he, the Vendor, may have at law. This offer is subject to the following conditions (if any). THE PURCHASER. fil further space fil needed use 'reverse side 'or attach manage sheet. OPERATE A PET FOOD MANUFACTURING CAN SCHEDULE (A) ATTACHED BUSINESS. WITNESS my hand and seal this ______day of _____ Signature of Purchaser Witness Address (Name of Purchaser's Solicitors, if any) ACCEPTANCE I/We hereby accept the above offer and agree to and with to duly complete this sale on the terms and conditions above mentioned. Should I fail to do so the purchaser may (at his option) cancel this agreement and withdraw his deposit, or take what other remedies he, the purchaser, may have at law. State in terms of percentage or dollars. I/We also agree to pay_ Any alternative pay the said commission as and when such deposit becomes properly payable to me. I hereby irrevocably direct and authorize my solicitors to promptly pay any unpaid commission out of the sale proceeds. arrangements must be stated. WITNESS my hand and seal this_ Signature of Vendor ESS13 1300 ADL JE MAN Address (Name of Vendor's Solicitor, if any)

2. Subject to AGRIGULTURAL. CANADA APPROVING IMPORT OF RAW PIGS FARS FROM THE UNITED STATES, ARRANGEMENTS WITH AG. CANDO MUST BE SATISFACTORY TO PURCMASER. 1 m.

BASTIN & SHEPHERD

PILE Nº3801/98/253

MANITOBA LAND SURVEYORS RICHARD Q. BASTIN, M.L.S., C.L.S., B.C.L.S. WILLIAM W. SHEPHERD, M.L.S., C.L.S. SIN FLOOR, 115 BANNATYNE AVENUE WINNIPEG, MANITOBAIR3B OR3 TELEPHONE 956-2356 .FAX 942-0765;

Mr. Ken MacDonald Box 15 Grp. 525 R.R. #5 Winnipeg, Manitoba R2C 2Z2

Dear Sir:

Re: Staking Certificate -- Lot 6 Block 4 Plan 35572 WLTO in W/2 15-11-4 EPM

Registered Owner: Gunn Road Industrial Park Ltd.

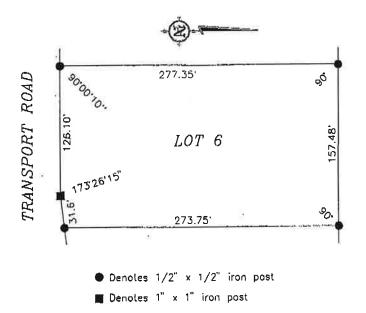
Certificate of Title: 1552134 -searched October 30, 1998

Legal Description: Lot 6 Block 4 Plan 35572 WLTO in W1/2 15-11-4 EPM

Encumbrances: Instruments 2041497, 2093680 and 2310727. Encumbrances noted herein are provided for information purpose only and have not been investigated as to their intent or extent.

As requested, this is to certify that we have staked or referenced the boundaries of the above described land. Refer to the sketch below. This survey was made on the 21st day of September, 1998.

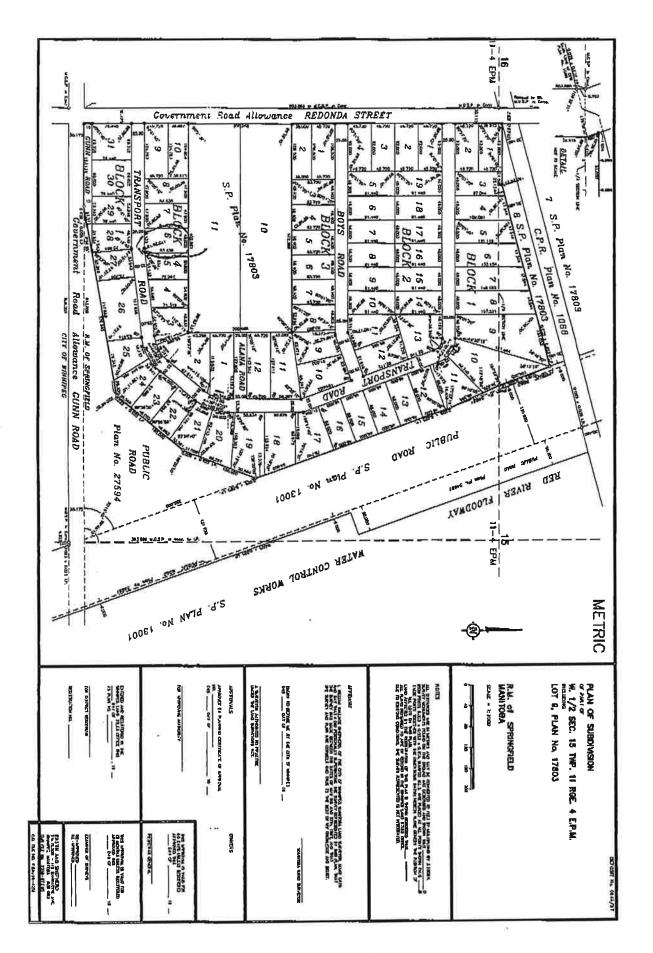
There are no encroachments above ground level onto the above described land by buildings from adjoining properties.



Signed and scaled this 11th day of January, 1999.

William W. Shepherd, M.L.S., C.L.S.

C Bastin & Shepherd, 1999. All rights reserved. No person may copy, reproduce, transmit or alter this document and no person may distribute or store copies of this document, in whole or in part.



11 47102425



Rural Municipality of Springfield

P.O. Box 219 628 Main Street Oakbank, Manitoba R(PE 130 Phone (204) 444-3321 Fax (204) 444-2137

July 9, 2002

Owners of all Lots in Gunn Road Industrial Park

Re: Subdivision Agreement and Land Use Restrictions <u>Gunn Road Industrial Park Ltd.</u>

Enclosed herewith is a copy of Schedule "E" to an agreement made between the Rural Municipality of Springfield and Gunn Road Industrial Park Ltd. respecting the lands you currently occupy.

In particular we draw your attention to the following clauses:

- 3.1 minimum front, rear and side yard clearances
- 3.3 prohibiting storage of any goods or materials in the front yard or within 50 feet of any public right of way
- 3.4 landscaping of front, rear and side yards
- 5.1 fencing and height restrictions for outside storage areas
- 7.3 obligations run with the land

This correspondence is being sent to all landowners in an effort to make surroundings more aesthetically pleasing and is not to be interpreted as being an opinion in respect to your particular premises.

We are also in contact with the original developer in an effort to determine when outstanding obligations in respect to roads and ditches will be fulfilled to further enhance your neighbourhood.

If you have any concerns in this respect please do not hesitate to advise.

Yours truly.

M. Eric Towler, Chief Administrative Officer

ET/cd Encl.

cc. Building Inspector Public Safety Officer

OCT-17-2002 09:04AM FROM-PITBLADO

OCT-17-2002 09:04AM FROM-PITBLADO +12049570227

T-615 P.008/010 F-283

Schedule "E" to Agreement between The Rural Municipality of Springfield and Kenneth-H. GUNN RD IN DUS MIAL PMILLTE MacDonald in the matter of Subdivision Application No.

4189-96-4256.

Subdivision Agreement and Land Use Restrictions

, A.D. 1998. THIS AGREEMENT made in triplicate this 10(1-day of F-B

BETWEEN:

ŝ,

THE RURAL MUNICIPALITY OF SPRINGFIELD, (hereinafter called "the Municipality"), OF THE FIRST PART,

KENNETH HAROLD HACDONALD

of Winnipeg in Manitoba, (hereinafter called "the Developer"), OF THE SECOND PART.

WHEREAS;

- The Developer has applied for approval of a plan of (a) subdivision of land hereinafter described; and
- The Municipality in so far as it has jurisdiction has (b) recommended approval of the subdivision subject to the execution and the provisions of this agreement.

NOW THEREFORE in consideration of that recommendation of approval by the Municipality and the covenants hereinafter contained, the Municipality and the Developer covenant and agree that:

AREA AFFECTED 1.0

1.1 The land affected by this agreement is described as: SP Lot 9 Plan 17803 WTLO together with all that portion of SW 1/4 15-11-4E excepting: Special Plot Plan 17803 WLTO; Secondly: All that portion lying to the East of the West limit on Firstly: Public Road Plan 7674 WLTO; and Public Road Plan 27594 WLTO. Thirdly:

2.0 LAND USES

- No uses shall be permitted on the land other than for those uses listed as "Permitted Uses" in Table V "The Industrial Use and Bulk 2.1 Table" of Springfield Zoning By-Law which uses shall include any permitted or conditional uses listed in Table III (General Commercial Use and Bulk Table) and Table IV (Highway Commercial Use and Bulk Table) as set forth in the Springfield Zoning By-Law (By-Law 85-26) other than the prohibited uses identified hereunder.
- 2.2 The following uses are prohibited and shall not be permitted on the land:
 - automobile wrecking establishments; 1.
 - junk, scrap, and salvage operations; 2.
 - fuel yards (not including gas bars & truck stops); 3.
 - drive in eating establishments, banks, laundries, and theatres; 4.
 - hotels, motels, taverns, lounges and pubs; 5.
 - bowling alleys; 6.
 - private clubs, dance halls, recreation halls, banquet halls and 7.
 - auditoriums; dry cleaning establishments;
 - 8.
 - automobile laundry; 9.
 - bus terminal or bus depot; 10.
 - 11. churches;
 - 1.2. dwellings
 - manufacture, sale, storage or distribution of fertilizers, 13. explosives, chemicals, gases, or other dangerous goods;
 - stock yards and livestock auction markets; 14. 15. processing of agricultural, milk, meat and food products;
 - rendering plants, abattoirs, and dead livestock removal;
 - 16. mineral extraction operations;
 - 17. racetracks; 10.

0CT-17-	2002 D9:D5AM FROM-PITBLADD	+12049570227	T-615	P.009/010	F-283
	 airports and heliports; waste disposal grounds; power generating plants; recycling operations not enclosed building. 	conducted entirely	withi	n a who	11y
. 3.0	YARDS AND ALIGNMENTS				
3.1	Notwithstanding the yards and IV, & V of Springfield Zoning structures established on the provide the following minimum a) Front Yard depth 75' b) Side Yards 10' c) Rear Yards 25'	By-Law (By-Law 85-2 land, excepting fea	26) al. nces al of Loi	l build nd wall ts 10 t	nga and s shall o 31 in

3.2 No building or structure exceeding a height of 35', measured vertically from grade level to the highest point of the roof, shall be established on the land.

minimum of 75'.

- No storage of goods or materials of any kind shall be permitted in the 3.3 front yard of any zoning site nor within 50' of the right of way of any public road, lane, street, freeway or thoroughfare.
- 3.4 All land set aside for front, side, and rear yards shall be landscaped and kept maintained to a standard consistent with other zoning sites within the planned area.

4.0 SIGNS

- Op to two identification signs may be located on each lot within the 4.1 Planned Area provided;
 - (a) the area of, or combined area of the sign(s), on a single site, shall not exceed 64 sq. feet; and
 - each identification sign erected on the land shall be (b) located at a distance inside the front and side property lines equal in distance to the height of that sign or 10 feet which ever is the greater distance.

5.0 OUTSIDE STORAGE

- 5.1 No outside storage shall be allowed, be located, be established, be permitted or be maintained on the land unless enclosed by light proof fencing constructed in accordance with a design and to a height submitted to and approved by the Council of the Rural Municipality of Springfield and further:
 - (a) no materials shall be stored within such storage area exceeding the height of the approved fence, except stockpiles of topsoil, gravel or sand; and
 - the approved fencing shall be constructed before any goods, (Ъ) materials or merchandise are located within such approved storage area; and
 - all such fencing shall be maintained in good condition at (c) all times and in accordance with the approved plans during the existence of any such outside storage area.

6.0 SITE DEVELOPMENT PLANS

6.1 No building or structure, including free standing signs, and no parking areas shall be constructed, established, located, built or erected on the land unless and until site development plans, including the location and design of all proposed buildings, structures, fences, sufficient off street parking areas for owners, employees, visitors and/or customers, loading areas, outside storage areas, free standing signs, garbage containers, garbage enclosures, trees, shrubs and grassed areas have been submitted to and approved by the Municipality and no buildings, structures or works of any kind shall be constructed or placed on the land except in strict compliance with the approved plans and any amendments subsequently approved by the Municipality.

7.0 INCIDENTAL MATTERS

7.1 Nothing in this agreement shall restrict or affect the power of the Municipality to approve any further plan of subdivision or resubdivision of the land or to amend, repeal or vary regulations applicable to the land or to enact a zoning by-law rezoning the land

- OCT-17-2002OB:05AMFROM-PITBLAD0+12049570227T-615P.010/010F-283and it is understood by the Developers that the execution of thisagreement by the Municipality cannot operate to effect any variance oroperate to relieve against compliance with any other by-law orregulation of the Municipality;
- 7.2 If any provision of this agreement conflicts with a provision of any variance now existing or made in future the most restrictive provision shall apply;
 - 7.3 This agreement shall run with and be filed as a caveat against the land and shall bind the Developers, their heirs, executors, administrators, successors and assigns;
 - 7.4 Time shall be the essence of this agreement.

EXECUTED by the Municipality and the Developer effective as of the date first above written. add RD (JDCBM (AL PANKLID)

RURAL MUNICIPALITY OF SPRINGFIELD

Per: Kenneth H. MacDonald John icol Beeve

Per: Eric Towler -Chief Administrative Officer

DATE: 1999/10/27 TIME: 12:49 POST

MANITOBA

STATUS OF TITLE

TITLE NO:

2 1668370 PAGE: 1

STATUS OF TITLE.ACCEPTEDORIGINATING OFFICE.WINNIPEGREGISTERING OFFICE.WINNIPEGREGISTRATION DATE.1999/08/05COMPLETION DATE.1999/08/13

PRODUCED FOR: PITBLADO, BUCHWALD, ASPER BY: M.DERKSEN LTO BOX NO: 111

LEGAL DESCRIPTION:

JULIANA MANUFACTURING LTD.

IS REGISTERED OWNER SUBJECT TO SUCH ENTRIES RECORDED HEREON, IN THE FOLLOWING DESCRIBED LAND:

LOT 6 BLOCK 4 PLAN 35572 WLTO IN W 1/2 15-11-4 EPM

ACTIVE TITLE CHARGES:

2310727 WPG ACCEPTED CAVEAT REG'D: 1998/10/07 DESCRIPTION: EASEMENT FROM/BY: THE MB. HYDRO-ELECTRIC BOARD & MTS COMMUNICATIONS INC. TO: CONSIDERATION: NOTES: AFF: WTN LTS R/W PL 36373

> ACCEPTED THIS 5TH DAY OF AUGUST, 1999 BY C.DRYDEN FOR THE DISTRICT REGISTRAR OF THE LAND TITLES DISTRICT OF WINNIPEG.

CERTIFIED TRUE EXTRACT PRODUCED FROM THE LAND TITLES DATA STORAGE SYSTEM ON 1999/10/27 OF TITLE NUMBER 1668370 . THIS IS NOT A DUPLICATE TITLE.

FOR THE DISTRICT REGISTRAR

BASTIN & SHEPHERD

MANITOBA LAND SURVEYORS

FILE NO3801/98/253

RICHARD Q. BASTIN, M.L.S., C.L.S., B.C.L.S. WILLIAM W. SHEPHERD, M.L.S., C.L.S.

5th FLOOR, 115 BANNATYNE AVENUE WINNIPEG, MANITOBA R3B 0R3 TELEPHONE 956-2356 FAX 942-0785

Mr. Ken MacDonald Box 15 Grp. 525 R.R. #5 Winnipeg, Manitoba R2C 2Z2

Dear Sir:

Re: Staking Certificate--Lot 6 Block 4 Plan 35572 WLTO in W1/2 15-11-4 EPM

Registered Owner: Gunn Road Industrial Park Ltd.

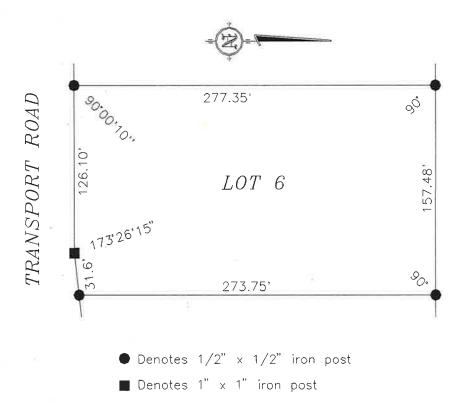
Certificate of Title: 1552134 --searched October 30, 1998

Legal Description: Lot 6 Block 4 Plan 35572 WLTO in W1/2 15-11-4 EPM

Encumbrances: Instruments 2041497, 2093680 and 2310727. Encumbrances noted herein are provided for information purpose only and have not been investigated as to their intent or extent.

As requested, this is to certify that we have staked or referenced the boundaries of the above described land. Refer to the sketch below. This survey was made on the 21^{st} day of September, 1998.

There are no encroachments above ground level onto the above described land by buildings from adjoining properties.



Signed and sealed this 11th day of January, 1999.

William W. Shepherd, M.L.S., C.L.S.

© Bastin & Shepherd, 1999. All rights reserved. No person may copy, reproduce, transmit or alter this document and no person may distribute or store copies of this document, in whole or in part.

Appendix B Wastewater Sampling Analysis

Environment Act Proposal Juliana Manufacturing Ltd. – 355 Transport Road 2014 November Final Report – 14-1078





RM of Springfield ATTN: GREG ELSON PO Box 219 Oakbank MB R0E 1J0 Date Received:11-NOV-13Report Date:25-NOV-13 15:46 (MT)Version:FINAL

Client Phone: 204-444-2241

Certificate of Analysis

Lab Work Order #:

Project P.O. #: Job Reference: C of C Numbers: Legal Site Desc: L1390333 NOT SUBMITTED SPRINGFIELD/355 TRANSPORT RD

Riddell

Craig **Rid**dell Account Manager

[This report shall not be reproduced except in full without the written authority of the Laboratory.]

ADDRESS: 1329 Niakwa Road East, Unit 12, Winnipeg, MB R2J 3T4 Canada | Phone: +1 204 255 9720 | Fax: +1 204 255 9721 ALS CANADA LTD Part of the ALS Group A Campbell Brothers Limited Company

Environmental 🔊

www.alsglobal.com

RIGHT SOLUTIONS RIGHT PARTNER

Sample Details/Parameters	Result	Qualifier*	D.L.	Units	Extracted	Analyzed	Batch
L1390333-1 355 TRANSPORT							
Sampled By: Calvin Charles on 11-NOV-13							
Matrix: Sewage/Waste Water							
City of Winnipeg Schedule B							
Biochemical Oxygen Demand (BOD)							
Biochemical Oxygen Demand	3910		600	mg/L		13-NOV-13	R2743787
CCME Total Hydrocarbons				-			
F1-BTEX	0.62		0.10	mg/L		21-NOV-13	
F2-Naphth	17.6		0.25	mg/L		21-NOV-13	
Total Hydrocarbons (C6-C50)	136		0.44	mg/L		21-NOV-13	
Chromium +6 - Low Level							
Chromium, Hexavalent	<10	DLM	10	ug/L		13-NOV-13	R2740740
Cyanide, Total							
Cyanide, Total	0.0036	DLM	0.0020	mg/L		13-NOV-13	R2740316
Note: DL needs to be rased to 0.004 mg/L							
EPA 8270 Extractables							
1-Chloronaphthalene	<4.0	DLA	4.0	ug/L	20-NOV-13	25-NOV-13	R2747133
1-Methylnaphthalene	<4.0	DLA	4.0	ug/L	20-NOV-13	25-NOV-13	R2747133
1,2-Dichlorobenzene	<4.0	DLA	4.0	ug/L	20-NOV-13	25-NOV-13	R2747133
1,2,3-Trichlorobenzene	<4.0	DLA	4.0	ug/L	20-NOV-13	25-NOV-13	R2747133
1,2,4-Trichlorobenzene	<4.0	DLA	4.0	ug/L	20-NOV-13	25-NOV-13	R2747133
1,3-Dichlorobenzene	<4.0	DLA	4.0	ug/L	20-NOV-13	25-NOV-13	R2747133
1,4-Dichlorobenzene	<4.0	DLA	4.0	ug/L	20-NOV-13	25-NOV-13	R2747133
2-Chloronaphthalene	<4.0	DLA	4.0	ug/L	20-NOV-13	25-NOV-13	R2747133
2-Chlorophenol	<3.0	DLA	3.0	ug/L	20-NOV-13	25-NOV-13	R2747133
2-Methylnaphthalene	<4.0	DLA	4.0	ug/L	20-NOV-13	25-NOV-13	R2747133
2-Methylphenol	30.3	DLA	5.0	ug/L	20-NOV-13	25-NOV-13	R2747133
2-Nitrophenol	<5.0	DLA	5.0	ug/L	20-NOV-13	25-NOV-13	R2747133
2,3,4-Trichlorophenol	<5.0	DLA	5.0	ug/L	20-NOV-13	25-NOV-13	R2747133
2,3,4,5-Tetrachlorophenol	<5.0	DLA	5.0	ug/L	20-NOV-13	25-NOV-13	R2747133
2,3,4,6-Tetrachlorophenol	<5.0	DLA	5.0	ug/L	20-NOV-13	25-NOV-13	R2747133
2,3,5-Trichlorophenol	<5.0	DLA	5.0	ug/L	20-NOV-13	25-NOV-13	R2747133
2,3,5,6-Tetrachlorophenol	<5.0	DLA	5.0	ug/L	20-NOV-13	25-NOV-13	R2747133
2,4-Dichlorophenol	<3.0	DLA	3.0	ug/L	20-NOV-13	25-NOV-13	R2747133
2,4-Dimethylphenol	5.2	DLA	5.0	ug/L	20-NOV-13	25-NOV-13	R2747133
2,4-Dinitrophenol	<10	DLA	10	ug/L	20-NOV-13	25-NOV-13	R2747133
2,4-Dinitrotoluene	<4.0	DLA	4.0	ug/L	20-NOV-13	25-NOV-13	R2747133
2,4,5-Trichlorophenol	<5.0	DLA	5.0	ug/L	20-NOV-13	25-NOV-13	R2747133
2,4,6-Trichlorophenol	<5.0	DLA	5.0	ug/L	20-NOV-13	25-NOV-13	R2747133
2,6-Dichlorophenol	<5.0	DLA	5.0	ug/L	20-NOV-13	25-NOV-13	R2747133
2,6-Dinitrotoluene	<4.0	DLA	4.0	ug/L	20-NOV-13	25-NOV-13	R2747133
3,3'-Dichlorobenzidine	<4.0	DLA	4.0	ug/L	20-NOV-13	25-NOV-13	R2747133
3&4-Methylphenol	214	DLA	50	ug/L	20-NOV-13	25-NOV-13	R2747133
4-Bromophenyl phenyl ether	<4.0	DLA	4.0	ug/L	20-NOV-13	25-NOV-13	R2747133
4-Chloro-3-methylphenol	<5.0	DLA	5.0	ug/L	20-NOV-13	25-NOV-13	R2747133
4-Chloroaniline	<4.0	DLA	4.0	ug/L	20-NOV-13	25-NOV-13	R2747133
4-Chlorophenyl phenyl ether	<4.0	DLA	4.0	ug/L	20-NOV-13	25-NOV-13	R2747133
4-Nitrophenol	<6.0	DLM	6.0	ug/L	20-NOV-13	25-NOV-13	R2747133
4,6-Dinitro-2-methylphenol	<20	DLA	20	ug/L	20-NOV-13	25-NOV-13	R2747133
5-Nitroacenaphthene	<4.0	DLA	4.0	ug/L	20-NOV-13	25-NOV-13	R2747133
Acenaphthene	<2.0	DLA	2.0	ug/L	20-NOV-13	25-NOV-13	R2747133
Acenaphthylene	<2.0	DLA	2.0	ug/L	20-NOV-13	25-NOV-13	R2747133
Anthracene	<2.0	DLA	2.0	ug/L	20-NOV-13	25-NOV-13	R2747133
Benzo(a)anthracene	<2.0	DLA	2.0	ug/L	20-NOV-13	25-NOV-13	R2747133
Benzo(a)pyrene	<0.50	DLA	0.50	ug/L	20-NOV-13	25-NOV-13	R2747133
Benzo(b)fluoranthene	<2.0	DLA	2.0	ug/L	20-NOV-13	25-NOV-13	R2747133

Sample Details/Parameters	Result	Qualifier*	D.L.	Units	Extracted	Analyzed	Batch
L1390333-1 355 TRANSPORT							
Sampled By: Calvin Charles on 11-NOV-13							
Matrix: Sewage/Waste Water							
EPA 8270 Extractables							
Benzo(ghi)perylene	<2.0	DLA	2.0	ug/L	20-NOV-13	25-NOV-13	R2747133
Benzo(k)fluoranthene	<2.0	DLA	2.0	ug/L	20-NOV-13	25-NOV-13	R2747133
Biphenyl	<4.0	DLA	4.0	ug/L	20-NOV-13	25-NOV-13	R2747133
Bis(2-chloroethoxy)methane	<4.0	DLA	4.0	ug/L	20-NOV-13	25-NOV-13	R2747133
Bis(2-chloroethyl)ether	<4.0	DLA	4.0	ug/L	20-NOV-13	25-NOV-13	R2747133
Bis(2-chloroisopropyl)ether	<4.0	DLA	4.0	ug/L	20-NOV-13	25-NOV-13	R2747133
Bis(2-ethylhexyl)phthalate	<20	DLA	20	ug/L	20-NOV-13	25-NOV-13	R2747133
Butylbenzyl phthalate	<4.0	DLA	4.0	ug/L	20-NOV-13	25-NOV-13	R2747133
Camphene	<4.0	DLA	4.0	ug/L	20-NOV-13	25-NOV-13	R2747133
Chrysene	<2.0	DLA	2.0	ug/L	20-NOV-13	25-NOV-13	R2747133
Di-n-butylphthalate	<20	DLA	20	ug/L	20-NOV-13	25-NOV-13	R2747133
Di-n-octylphthalate	<4.0	DLA	4.0	ug/L	20-NOV-13	25-NOV-13	R2747133
Dibenzo(a,h)anthracene	<2.0	DLA	2.0	ug/L	20-NOV-13	25-NOV-13	R2747133
Dibenzofuran Diata takih alata	<2.0	DLA	2.0	ug/L	20-NOV-13	25-NOV-13	R2747133
Diethylphthalate	2.2	DLA	2.0	ug/L	20-NOV-13	25-NOV-13	R2747133
Dimethylphthalate	<2.0	DLA	2.0	ug/L	20-NOV-13	25-NOV-13	R2747133
Diphenyl ether	<4.0	DLA	4.0	ug/L	20-NOV-13	25-NOV-13	R2747133
Diphenylamine Fluoranthene	<4.0	DLA DLA	4.0	ug/L	20-NOV-13	25-NOV-13	R2747133
Fluoranthene	<2.0	DLA	2.0	ug/L	20-NOV-13	25-NOV-13	R2747133
⊢iuorene Hexachlorobenzene	<2.0 <0.40	DLA	2.0 0.40	ug/L ug/L	20-NOV-13 20-NOV-13	25-NOV-13 25-NOV-13	R2747133 R2747133
Hexachlorobutadiene	<0.40 <2.0	DLA	2.0	-	20-NOV-13 20-NOV-13	25-NOV-13	R2747133 R2747133
Hexachlorocyclopentadiene	<2.0 <4.0	DLA	2.0 4.0	ug/L ug/L	20-NOV-13 20-NOV-13	25-NOV-13 25-NOV-13	R2747133 R2747133
Hexachloroethane	<4.0 <4.0	DLA	4.0 4.0	ug/L ug/L	20-NOV-13	25-NOV-13	R2747133 R2747133
Indeno(1,2,3-cd)pyrene	<4.0 <2.0	DLA	4.0 2.0	ug/L ug/L	20-NOV-13	25-NOV-13	R2747133 R2747133
Indole	44	DLA	2.0 40	ug/L	20-NOV-13	25-NOV-13	R2747133
Isophorone	<4.0	DLA	40	ug/L	20-NOV-13	25-NOV-13	R2747133
N-Nitroso-di-n-propylamine	<40	DLA	40	ug/L	20-NOV-13	25-NOV-13	R2747133
Naphthalene	<2.0	DLA	2.0	ug/L	20-NOV-13	25-NOV-13	R2747133
Nitrobenzene	<4.0	DLA	4.0	ug/L	20-NOV-13	25-NOV-13	R2747133
Pentachlorophenol	<5.0	DLA	5.0	ug/L	20-NOV-13	25-NOV-13	R2747133
Perylene	<2.0	DLA	2.0	ug/L	20-NOV-13	25-NOV-13	R2747133
Phenanthrene	<2.0	DLA	2.0	ug/L	20-NOV-13	25-NOV-13	R2747133
Phenol	252	DLA	50	ug/L	20-NOV-13	25-NOV-13	R2747133
Pyrene	<2.0	DLA	2.0	ug/L	20-NOV-13	25-NOV-13	R2747133
Surrogate: 2-Fluorobiphenyl	87.7		30-130	%	20-NOV-13	25-NOV-13	R2747133
Surrogate: 2,4,6-Tribromophenol	56.7		40-150	%	20-NOV-13	25-NOV-13	R2747133
Surrogate: Nitrobenzene d5	N/A	SMI	50-130	%	20-NOV-13	25-NOV-13	R2747133
Surrogate: p-Terphenyl d14	N/A	SMI	50-150	%	20-NOV-13	25-NOV-13	R2747133
Surrogate: Phenol d5	N/A	SMI	30-130	%	20-NOV-13	25-NOV-13	R2747133
Note: DLM: Detection limit raised due to observed background interferences.							
F2-F4 PHC method	47.0		0.05	//		10 101/ 10	D0740000
F2 (C10-C16)	17.6		0.25	mg/L	12-NOV-13	12-NOV-13	R2740920
F3 (C16-C34)	96.0		0.25	mg/L	12-NOV-13	12-NOV-13	R2740920
F4 (C34-C50)	21.6		0.25	mg/L	12-NOV-13	12-NOV-13	R2740920
Surrogate: 2-Bromobenzotrifluoride	102.9		65-135	%	12-NOV-13	12-NOV-13	R2740920
Fluoride by Ion Chromatography Fluoride	<1.0	DLM	1.0	mg/L		12-NOV-13	R2741270
Mercury Total	-			Ŭ			-
Mercury (Hg)-Total	<0.00020	DLM	0.00020	mg/L	13-NOV-13	13-NOV-13	R2741369
Nitrate as N by Ion Chromatography				-			

Sample Details/Parameters	Result	Qualifier*	D.L.	Units	Extracted	Analyzed	Batch
L1390333-1 355 TRANSPORT							
Sampled By: Calvin Charles on 11-NOV-13							
Matrix: Sewage/Waste Water							
Nitrate as N by Ion Chromatography							
Nitrate-N	<0.50	DLM	0.50	mg/L		12-NOV-13	R2741270
Nitrate+Nitrite				Ū			
Nitrate and Nitrite as N	<0.71		0.71	mg/L		14-NOV-13	
Nitrite as N by Ion Chromatography	0.50	DIM	0.50				D0744070
Nitrite-N	<0.50	DLM	0.50	mg/L		12-NOV-13	R2741270
Nonyl phenols and ethoxylates-LC/MS-MS Nonylphenol	<20	DLM	20	ug/L		18-NOV-13	R2745244
Nonylphenol Monoethoxylates	<20 <40	DLM	20 40	ug/∟ ug/L		18-NOV-13	R2745244
Nonylphenol Diethoxylates	<2.0	DLM	2.0	ug/L		18-NOV-13	R2745244
Octylphenol	<20	DLM	2.0	ug/L		18-NOV-13	R2745244
Octylphenol Monoethoxylates	<10	DLM	10	ug/L		18-NOV-13	R2745244
Octylphenol Diethoxylates	<2.0	DLM	2.0	ug/L		18-NOV-13	R2745244
Bisphenol A	<4.0	DLM	4.0	ug/L		18-NOV-13	R2745244
Total Nonylphenol Ethoxylates	<2.0		2.0	ug/L		18-NOV-13	R2745244
Total Octylphenol Ethoxylates	<2.0		2.0	ug/L		18-NOV-13	R2745244
PCB			-	U			
Aroclor 1016	<0.00010	DLM	0.00010	mg/L	14-NOV-13	15-NOV-13	R2742423
Aroclor 1221	<0.00010	DLM	0.00010	mg/L	14-NOV-13	15-NOV-13	R2742423
Aroclor 1232	<0.00010	DLM	0.00010	mg/L	14-NOV-13	15-NOV-13	R2742423
Aroclor 1242	<0.00010	DLM	0.00010	mg/L	14-NOV-13	15-NOV-13	R2742423
Aroclor 1248	<0.00010	DLM	0.00010	mg/L	14-NOV-13	15-NOV-13	R2742423
Aroclor 1254	<0.00010	DLM	0.00010	mg/L	14-NOV-13	15-NOV-13	R2742423
Aroclor 1260	<0.00010	DLM	0.00010	mg/L	14-NOV-13	15-NOV-13	R2742423
Aroclor 1262	<0.00010	DLM	0.00010	mg/L	14-NOV-13	15-NOV-13	R2742423
Aroclor 1268	<0.00010	DLM	0.00010	mg/L	14-NOV-13	15-NOV-13	R2742423
Surrogate: Decachlorobiphenyl	57.0		50-150	%	14-NOV-13	15-NOV-13	R2742423
Pesticides, Organochlorine							
Aldrin	<10	DLA	10	ug/L	15-NOV-13	21-NOV-13	R2745177
a-chlordane	<10	DLA	10	ug/L	15-NOV-13	21-NOV-13	R2745177
g-chlordane	<10	DLA	10	ug/L	15-NOV-13	21-NOV-13	R2745177
alpha-BHC	<10	DLA	10	ug/L	15-NOV-13	21-NOV-13	R2745177
beta-BHC	<10	DLA	10	ug/L	15-NOV-13	21-NOV-13	R2745177
delta-BHC	<10	DLA	10	ug/L	15-NOV-13	21-NOV-13	R2745177
o,p-DDD	<10	DLA	10	ug/L	15-NOV-13	21-NOV-13	R2745177
pp-DDD	<10	DLA	10	ug/L	15-NOV-13	21-NOV-13	R2745177
o,p-DDE	<10	DLA	10	ug/L	15-NOV-13	21-NOV-13	R2745177
pp-DDE	<10	DLA	10	ug/L	15-NOV-13	21-NOV-13	R2745177
op-DDT	<10	DLA	10	ug/L	15-NOV-13	21-NOV-13	R2745177
pp-DDT Dialdeire	<10	DLA	10	ug/L	15-NOV-13	21-NOV-13	R2745177
	<10	DLA	10	ug/L	15-NOV-13	21-NOV-13	R2745177
alpha-Endosulfan	<10	DLA	10	ug/L	15-NOV-13	21-NOV-13	R2745177
beta-Endosulfan	<10	DLA	10	ug/L	15-NOV-13	21-NOV-13	R2745177
Endosulfan Sulfate	<10	DLA DLA	10 10	ug/L	15-NOV-13	21-NOV-13	R2745177
Endrin Endrin Aldebyde	<10	DLA	10 10	ug/L	15-NOV-13 15-NOV-13	21-NOV-13 21-NOV-13	R2745177
Endrin Aldehyde Hexachlorobenzene	<10 <10	DLA	10 10	ug/L	15-NOV-13	21-NOV-13 21-NOV-13	R2745177 R2745177
Heptachlor		DLA		ug/L		21-NOV-13 21-NOV-13	
•	<10	DLA	10 10	ug/L	15-NOV-13		R2745177
Heptachlor Epoxide Lindane	<10	DLA	10 10	ug/L	15-NOV-13 15-NOV-13	21-NOV-13 21-NOV-13	R2745177
Lindane Methoxychlor	<10	DLA	10 10	ug/L	15-NOV-13	21-NOV-13 21-NOV-13	R2745177
	<10 <10	DLA	10 10	ug/L ug/L	15-NOV-13	21-NOV-13 21-NOV-13	R2745177 R2745177
Mirex							

Sample Details/Parameters	Result	Qualifier*	D.L.	Units	Extracted	Analyzed	Batch
L1390333-1 355 TRANSPORT							
Sampled By: Calvin Charles on 11-NOV-13							
Matrix: Sewage/Waste Water							
g							
Pesticides, Organochlorine Surrogate: 2-Fluorobiphenyl	N/A	SDO:RNA	30-130	%	15-NOV-13	21-NOV-13	R2745177
Surrogate: d14-Terphenyl	N/A	SDO:RNA	50-150 50-150	%	15-NOV-13	21-NOV-13	R2745177
Phenol (4AAP)	IN/A	000.111	50-150	70	13-110 - 13	21-100-13	R2745177
Phenols (4AAP)	1.31		0.0010	mg/L	13-NOV-13	13-NOV-13	R2740741
Phosphorus, Total	1.51		0.0010	ing/L	10-100-10	131101-13	112/40/41
Phosphorus (P)-Total	38.0	DLA	0.20	mg/L		13-NOV-13	R2740367
Speciated Oil and Grease-Gravimetric	00.0		0.20				1121 10001
Animal/Veg Oil & Grease	265		1.0	mg/L	13-NOV-13	13-NOV-13	R2742524
Oil and Grease, Total	267		2.0	mg/L	13-NOV-13	13-NOV-13	R2742524
Mineral Oil and Grease	2.2		1.0	mg/L	13-NOV-13	13-NOV-13	R2742524
Sulfate by Ion Chromatography	<i>L.L</i>		1.0				
Sulfate	56.4		5.0	mg/L		12-NOV-13	R2741270
Sulphide			0.0				
Sulphide	3.51		0.020	mg/L	13-NOV-13	13-NOV-13	R2740639
TOTAL PAH's	0.01		0.020				
Total PAHs	<9.0		9.0	ug/L		25-NOV-13	
Total Kjeldahl Nitrogen			0.0	- 3 , -			
Total Kjeldahl Nitrogen	440	DLA	50	mg/L	13-NOV-13	19-NOV-13	R2745075
Total Metals by ICP-MS							
Aluminum (Al)-Total	0.054	DLM	0.050	mg/L	13-NOV-13	13-NOV-13	R2741010
Antimony (Sb)-Total	< 0.0020	DLM	0.0020	mg/L	13-NOV-13	13-NOV-13	R2741010
Arsenic (As)-Total	< 0.0020	DLM	0.0020	mg/L	13-NOV-13	13-NOV-13	R2741010
Barium (Ba)-Total	0.0139	DLM	0.0020	mg/L	13-NOV-13	13-NOV-13	R2741010
Beryllium (Be)-Total	< 0.0020	DLM	0.0020	mg/L	13-NOV-13	13-NOV-13	R2741010
Bismuth (Bi)-Total	<0.0020	DLM	0.0020	mg/L	13-NOV-13	13-NOV-13	R2741010
Boron (B)-Total	<0.10	DLM	0.10	mg/L	13-NOV-13	13-NOV-13	R2741010
Cadmium (Cd)-Total	<0.00010	DLM	0.00010	mg/L	13-NOV-13	13-NOV-13	R2741010
Calcium (Ca)-Total	8.2	DLM	1.0	mg/L	13-NOV-13	13-NOV-13	R2741010
Cesium (Cs)-Total	<0.0010	DLM	0.0010	mg/L	13-NOV-13	13-NOV-13	R2741010
Chromium (Cr)-Total	<0.010	DLM	0.0010	mg/L	13-NOV-13	13-NOV-13	R2741010
Cobalt (Co)-Total	<0.0020	DLM	0.0020	mg/L	13-NOV-13	13-NOV-13	R2741010
Copper (Cu)-Total	0.0193	DLM	0.0020	mg/L	13-NOV-13	13-NOV-13	R2741010
Iron (Fe)-Total	<1.0	DLM	1.0	mg/L	13-NOV-13	13-NOV-13	R2741010 R2741010
Lead (Pb)-Total	0.00372	DLM	0.00090	mg/L	13-NOV-13	13-NOV-13	R2741010 R2741010
Lithium (Li)-Total	<0.020	DLM	0.00090	mg/L	13-NOV-13	13-NOV-13	R2741010 R2741010
Magnesium (Mg)-Total	7.28	DLM	0.020	mg/L	13-NOV-13	13-NOV-13	R2741010 R2741010
Magnesium (Mg)-Total Manganese (Mn)-Total	0.0150	DLM	0.10	mg/L	13-NOV-13	13-NOV-13	R2741010 R2741010
Molybdenum (Mo)-Total	0.0150	DLM	0.0030		13-NOV-13	13-NOV-13	R2741010 R2741010
Nickel (Ni)-Total		DLM		mg/L	13-NOV-13	13-NOV-13	R2741010 R2741010
Phosphorus (P)-Total	<0.020	DLM	0.020	mg/L	13-NOV-13 13-NOV-13	13-NOV-13 13-NOV-13	
Potassium (K)-Total	8.2	DLM	1.0	mg/L		13-NOV-13 13-NOV-13	R2741010
Rubidium (Rb)-Total	37.0	DLM	0.20	mg/L	13-NOV-13	13-NOV-13 13-NOV-13	R2741010
Selenium (Se)-Total	0.0357	DLM	0.0020	mg/L	13-NOV-13		R2741010
	<0.010	DLM	0.010	mg/L	13-NOV-13	13-NOV-13	R2741010
Silicon (Si)-Total	1.66	DLM	0.50	mg/L	13-NOV-13	13-NOV-13	R2741010
Silver (Ag)-Total	< 0.0010	DLM	0.0010	mg/L	13-NOV-13	13-NOV-13	R2741010
Sodium (Na)-Total	51.9		0.30	mg/L	13-NOV-13	13-NOV-13	R2741010
Strontium (Sr)-Total	0.0502	DLM	0.0010	mg/L	13-NOV-13	13-NOV-13	R2741010
Tellurium (Te)-Total	<0.0020	DLM	0.0020	mg/L	13-NOV-13	13-NOV-13	R2741010
Thallium (TI)-Total	<0.0010	DLM	0.0010	mg/L	13-NOV-13	13-NOV-13	R2741010
Thorium (Th)-Total	<0.0010	DLM	0.0010	mg/L	13-NOV-13	13-NOV-13	R2741010
Tin (Sn)-Total	<0.0020	DLM	0.0020	mg/L	13-NOV-13	13-NOV-13	R2741010
Titanium (Ti)-Total	<0.0050	DLM	0.0050	mg/L	13-NOV-13	13-NOV-13	R2741010

Sample Details/Parameters	Result	Qualifier*	D.L.	Units	Extracted	Analyzed	Batch
L1390333-1 355 TRANSPORT							
Sampled By: Calvin Charles on 11-NOV-13							
Matrix: Sewage/Waste Water							
Total Metals by ICP-MS							
Tungsten (W)-Total	<0.0010	DLM	0.0010	mg/L	13-NOV-13	13-NOV-13	R2741010
Uranium (U)-Total	<0.0010	DLM	0.0010	mg/L	13-NOV-13	13-NOV-13	R2741010
Vanadium (V)-Total	<0.0020	DLM	0.0020	mg/L	13-NOV-13	13-NOV-13	R2741010
Zinc (Zn)-Total	0.355	DLM	0.020	mg/L	13-NOV-13	13-NOV-13	R2741010
Zirconium (Zr)-Total	<0.0040	DLM	0.0040	mg/L	13-NOV-13	13-NOV-13	R2741010
Total Nitrogen Calculated Total Nitrogen	440		50	mg/L		19-NOV-13	
Total Polychlorinated Biphenyls (PCBs) Total Polychlorinated Biphenyls	<0.00030		0.00030	mg/L		15-NOV-13	
Total Suspended Solids			0.00000				
Total Suspended Solids	875		5.0	mg/L		12-NOV-13	R2740340
Total Trihalomethanes (THMs)				5			
Total THMs	<0.0010		0.0010	mg/L		21-NOV-13	
VOC plus F1 by GCMS							
Acetone	0.245		0.020	mg/L		19-NOV-13	R2745872
Benzene	<0.00050		0.00050	mg/L		19-NOV-13	R2745872
Bromobenzene	<0.00050		0.00050	mg/L		19-NOV-13	R2745872
Bromochloromethane	<0.00050		0.00050	mg/L		19-NOV-13	R2745872
Bromodichloromethane	<0.00050		0.00050	mg/L		19-NOV-13	R2745872
Bromoform	<0.00050		0.00050	mg/L		19-NOV-13	R2745872
Bromomethane	<0.0010		0.0010	mg/L		19-NOV-13	R2745872
n-Butylbenzene	< 0.00050		0.00050	mg/L		19-NOV-13 19-NOV-13	R2745872
sec-Butylbenzene tert-Butylbenzene	<0.00050		0.00050 0.00050	mg/L		19-NOV-13 19-NOV-13	R2745872 R2745872
Carbon disulfide	<0.00050 <0.0010	DLM	0.00050	mg/L mg/L		19-NOV-13 19-NOV-13	R2745872 R2745872
Carbon Tetrachloride	<0.0010	DEIVI	0.00050	mg/L		19-NOV-13	R2745872
Chlorobenzene	<0.00050		0.00050	mg/L		19-NOV-13	R2745872
Chloroethane	<0.00030		0.00030	mg/L		19-NOV-13	R2745872
Chloroform	0.00080		0.00050	mg/L		19-NOV-13	R2745872
Chloromethane	<0.0010		0.00000	mg/L		19-NOV-13	R2745872
2-Chlorotoluene	<0.020		0.020	mg/L		19-NOV-13	R2745872
4-Chlorotoluene	< 0.00050		0.00050	mg/L		19-NOV-13	R2745872
Dibromochloromethane	< 0.00050		0.00050	mg/L		19-NOV-13	R2745872
1,2-Dibromo-3-chloropropane	< 0.00050		0.00050	mg/L		19-NOV-13	R2745872
1,2-Dibromoethane	<0.00050		0.00050	mg/L		19-NOV-13	R2745872
Dibromomethane	<0.00050		0.00050	mg/L		19-NOV-13	R2745872
1,2-Dichlorobenzene	<0.00050		0.00050	mg/L		19-NOV-13	R2745872
1,3-Dichlorobenzene	<0.00050		0.00050	mg/L		19-NOV-13	R2745872
1,4-Dichlorobenzene	<0.00050		0.00050	mg/L		19-NOV-13	R2745872
Dichlorodifluoromethane	<0.0010		0.0010	mg/L		19-NOV-13	R2745872
1,1-dichloroethane	<0.00050		0.00050	mg/L		19-NOV-13	R2745872
1,2-Dichloroethane	<0.00050		0.00050	mg/L		19-NOV-13	R2745872
1,1-dichloroethene	<0.00050		0.00050	mg/L		19-NOV-13	R2745872
cis-1,2-Dichloroethene	<0.00050		0.00050	mg/L		19-NOV-13	R2745872
trans-1,2-Dichloroethene	<0.00050		0.00050	mg/L		19-NOV-13	R2745872
Dichloromethane	<0.00050		0.00050	mg/L		19-NOV-13	R2745872
1,2-Dichloropropane	<0.00050		0.00050	mg/L		19-NOV-13	R2745872
1,3-Dichloropropane	<0.00050		0.00050	mg/L		19-NOV-13	R2745872
2,2-Dichloropropane	<0.00050		0.00050	mg/L		19-NOV-13	R2745872
1,1-Dichloropropene	<0.00050		0.00050	mg/L		19-NOV-13	R2745872
cis-1,3-Dichloropropene	<0.00050		0.00050	mg/L		19-NOV-13	R2745872
trans-1,3-Dichloropropene	<0.00050		0.00050	mg/L		19-NOV-13	R2745872

Sample Details/Parameters	Result	Qualifier*	D.L.	Units	Extracted	Analyzed	Batch
L1390333-1 355 TRANSPORT							
Sampled By: Calvin Charles on 11-NOV-13							
Matrix: Sewage/Waste Water							
VOC plus F1 by GCMS							
Ethylbenzene	<0.00050		0.00050	mg/L		19-NOV-13	R2745872
F1	0.63		0.10	mg/L		19-NOV-13	R2745872
Hexachlorobutadiene	<0.00050		0.00050	mg/L		19-NOV-13	R2745872
Hexane	<0.00050		0.00050	mg/L		19-NOV-13	R2745872
2-Hexanone (Methyl butyl ketone)	<0.020		0.020	mg/L		19-NOV-13	R2745872
Isopropylbenzene	<0.00050		0.00050	mg/L		19-NOV-13	R2745872
4-Isopropyltoluene	0.00377		0.00050	mg/L		19-NOV-13	R2745872
MEK	0.026		0.020	mg/L		19-NOV-13	R2745872
MIBK	<0.020		0.020	mg/L		19-NOV-13	R2745872
MTBE	<0.00050		0.00050	mg/L		19-NOV-13	R2745872
Naphthalene	<0.00050		0.00050	mg/L		19-NOV-13	R2745872
Styrene	<0.00050		0.00050	mg/L		19-NOV-13	R2745872
1,1,1,2-Tetrachloroethane	<0.00050		0.00050	mg/L		19-NOV-13	R2745872
1,1,2,2-Tetrachloroethane	<0.00050		0.00050	mg/L		19-NOV-13	R2745872
Tetrachloroethene	<0.00050		0.00050	mg/L		19-NOV-13	R2745872
Toluene	0.00697		0.00050	mg/L		19-NOV-13	R2745872
1,2,3-Trichlorobenzene	<0.00050		0.00050	mg/L		19-NOV-13	R2745872
1,2,4-Trichlorobenzene	<0.00050		0.00050	mg/L		19-NOV-13	R2745872
1,1,1-Trichloroethane	<0.00050		0.00050	mg/L		19-NOV-13	R2745872
1,1,2-Trichloroethane	<0.00050		0.00050	mg/L		19-NOV-13	R2745872
Trichloroethene	<0.00050		0.00050	mg/L		19-NOV-13	R2745872
Trichlorofluoromethane	<0.0010		0.0010	mg/L		19-NOV-13	R2745872
1,2,3-Trichloropropane	<0.00050		0.00050	mg/L		19-NOV-13	R2745872
1,2,4-Trimethylbenzene	<0.00050		0.00050	mg/L		19-NOV-13	R2745872
1,3,5-Trimethylbenzene	<0.00050		0.00050	mg/L		19-NOV-13	R2745872
Vinyl Chloride	<0.00050		0.00050	mg/L		19-NOV-13	R2745872
M+P-Xylenes	< 0.00050		0.00050	mg/L		19-NOV-13	R2745872
o-Xylene	<0.00050		0.00050	mg/L		19-NOV-13	R2745872
Xylenes	<0.00070		0.00070	mg/L		19-NOV-13	R2745872
Surrogate: 4-Bromofluorobenzene (SS)	89.0		70-130	%		19-NOV-13	R2745872
Surrogate: 1,4-Difluorobenzene (SS)	100.9		70-130	%		19-NOV-13	R2745872
pH							
pH	7.17		0.10	pH units		13-NOV-13	R2740894

Reference Information

Sample Parameter Qualifier Key:

Description

Qualifian

Qualifier	Description
DLA	Detection Limit Adjusted For required dilution
DLM	Detection Limit Adjusted due to sample matrix effects.
MES	Data Quality Objective was marginally exceeded (by < 10% absolute) for < 10% of analytes in a Multi-Element Scan (considered acceptable as per OMOE & CCME).
MS-B	Matrix Spike recovery could not be accurately calculated due to high analyte background in sample.
RRQC	Refer to report remarks for information regarding this QC result.
SDO:RNA	Surrogate diluted out:% recovery not available
SMI	Surrogate recovery could not be measured due to sample matrix interference.

Test Method References:

CN-TOT-WP

ALS Test Code	Matrix	Test Description	Method Reference**
625-WT	Water	EPA 8270 Extractables	SW846 8270
Aqueous samples are e	extracted and e	extracts are analyzed on GC/MSD.	
BOD-WP	Water	Biochemical Oxygen Demand (BOD)	APHA 5210 B
measure of biochemica demand. If soluble BOI	Il oxygen dema D is requested,	and. If carbonaceous BOD is requested, TCMF	d oxygen content at the beginning and end of incubation provides a is added to the sample to chemically inhibit nitrogenous oxygen waters have a DL of 1 mg/L. Effluents are diluted according to ons used.

Total or strong acid dissociable (SAD) cyanide in aqueous matrices is determined by sample distillation and colourimetric detection.

CR-CR6-PWQO-IC-WT Water Chromium +6 - Low Level

Water

This analysis is carried out using procedures adapted from "Test Methods for Evaluating Solid Waste" SW-846, Method 7199, published by the United States Environmental Protection Agency (EPA). The procedure involves analysis for chromium (VI) by ion chromatography using diphenylcarbazide in a sulphuric acid solution. Chromium (III) is calculated as the difference between the total chromium and the chromium (VI) results.

ETL-N-TOT-ANY-WP	Water	Total Nitrogen Calculated	Calculated
F-IC-WP	Water	Fluoride by Ion Chromatography	EPA 300.1 (modified)

Cyanide, Total

Anions in aqueous matrices are analyzed using ion chromatography with conductivity and/or UV absorbance detectors.

F1-F4-CALC-WP Water CCWE Total Hydrocarbons CCWE CWS-PHC DEC-2000 - PUB# 13	F1-F4-CALC-WP	Water	CCME Total Hvdrocarbons	CCME CWS-PHC DEC-2000 - PUB# 1310-
---	---------------	-------	-------------------------	------------------------------------

Analytical methods used for analysis of CCME Petroleum Hydrocarbons have been validated and comply with the Reference Method for the CWS PHC.

In cases where results for both F4 and F4G are reported, the greater of the two results must be used in any application of the CWS PHC guidelines and the gravimetric heavy hydrocarbons cannot be added to the C6 to C50 hydrocarbons. In samples where BTEX and F1 were analyzed, F1-BTEX represents a value where the sum of Benzene, Toluene, Ethylbenzene and total Xylenes has been subtracted from F1.

In samples where PAHs, F2 and F3 were analyzed, F2-Naphth represents the result where Naphthalene has been subtracted from F2. F3-PAH represents a result where the sum of Benzo(a)anthracene, Benzo(a)pyrene, Benzo(b)fluoranthene, Benzo(k)fluoranthene, Dibenzo(a,h)anthracene, Fluoranthene, Indeno(1,2,3-cd)pyrene, Phenanthrene, and Pyrene has been subtracted from F3.

Unless otherwise qualified, the following quality control criteria have been met for the F1 hydrocarbon range:

1. All extraction and analysis holding times were met.

2. Instrument performance showing response factors for C6 and C10 within 30% of the response factor for toluene.

3. Linearity of gasoline response within 15% throughout the calibration range.

Unless otherwise qualified, the following quality control criteria have been met for the F2-F4 hydrocarbon ranges:

1. All extraction and analysis holding times were met.

2. Instrument performance showing C10, C16 and C34 response factors within 10% of their average.

3. Instrument performance showing the C50 response factor within 30% of the average of the C10, C16 and C34 response factors.

4. Linearity of diesel or motor oil response within 15% throughout the calibration range.

F2-F4-WS-WP Water F2-F4 PHC method

EPA 3510/8000

ISO 14403 (modified)

EPA 7199

This is the determination of the Petroleum Hydrocarbon fractions in water (F2, F3 and F4). A water sample volume of 200 mL in a 250 mL glass amber bottle is shaken with 10 mL hexane for two hours on a wrist action shaker, and then sonicated for 5 minutes. After extraction, the solvent layer is drawn off and analyzed against C10, C16 and C34 standards on a gas chromatograph equipped with a flame ionization detector.

HG-T-CVAF-WP Water Mercury Total

EPA245.7 V2.0

Mercury in filtered and unfiltered waters is oxidized with Bromine monochloride and analyzed by cold-vapour atomic fluorescence spectrometry.

Reference Information

L1390333 CONTD.... PAGE 9 of 10 Version: FINAL

	Matrix	Test Description	Method Reference**
MET-T-L-MS-WP	Water	Total Metals by ICP-MS	U.S. EPA 200.8-TL
			rres adapted from Standard Methods for the examination of Wate hod 200.8 for analyis of metals by inductively coupled-mass
N-TOTKJ-WP	Water	Total Kjeldahl Nitrogen	Quickchem method 10-107-06-2-E Lachat
ammonia and organic nit Injection Analysis (FIA). The pH o converts the ammonium o	rogen compo f the digeste	unds which are converted to ammonium sulphat d sample is raised to a known, basic pH by neutr nonia. The ammonia produced is heated with sa	alyzed for ammonia. Total Kjeldahl nitrogen is the sum of free- e through this digestion process. Analysis is performed by Flow alization with a concentrated buffer solution. This neutralization aliclyate and hypochlorite to produce blue colour which is
NO2+NO3-CALC-WP	Water	Nitrate+Nitrite	CALCULATION
NO2-IC-WP	Water	Nitrite as N by Ion Chromatography	EPA 300.1 (modified)
		zed using ion chromatography with conductivity a	
NO3-IC-WP	Water	Nitrate as N by Ion Chromatography	EPA 300.1 (modified)
		zed using ion chromatography with conductivity a	
NP,NPE-LCMS-WT	Water	Nonyl phenols and ethoxylates-LC/MS-MS	LC/MS-MS
OGG-SPEC-WT	Water	Speciated Oil and Grease-Gravimetric	APHA 5520 B
Sample is extracted with determined gravimetricall		ple speciation into mineral and animal/vegetable	fractions is achieved via silica gel separation and is then
P-T-COL-WP	Water	Phosphorus, Total	APHA 4500 P PHOSPHORUS
This analysis is carried ou after persulphate digestio			osphorus". Total Phosphorous is determined colourimetrically
PAH-SUM-CALC-WT	Water	TOTAL PAH's	CALCULATION
		AH analytes reported for a given sample. Note t AH analytes to be included.	hat regulatory agencies and criteria differ in their definitions of
PCB-SUM-CALC-WP	Water	Total Polychlorinated Biphenyls (PCBs)	Calculation
Total Polychlorinated Bip less than the detection lin			ed for in a given sample. For the purpose of calculation, results
PCB-WP	Water	PCB	EPA 8082A (modified)
A one litre sample of wate with 2,2,4-TMP. PCBs an			echniques. Extracts are concentrated and solvent exchanged
PEST-OC-WT	Water	Pesticides, Organochlorine	SW846 8270
		ous sample at neutral pH using three separate a	liquots. The extracts are combined, concentrated down to a
Pesticides are extracted f	zed on the G		
Pesticides are extracted f known volume and analyz	zed on the G Water		APHA 4500H
Pesticides are extracted f known volume and analy: PH-WP The pH of a sample is the	Water	C/MSD. pH	
Pesticides are extracted f known volume and analyz PH-WP The pH of a sample is the reference electrode.	Water	C/MSD. pH	APHA 4500H
Pesticides are extracted f known volume and analyz PH-WP The pH of a sample is the reference electrode. PHENOLS-4AAP-WT An automated method is	Water e determinati Water used to distil	C/MSD. pH on of the activity of the hydrogen ions by potentic Phenol (4AAP) I the sample. The distillate is then buffered to pH	APHA 4500H ometric measurement using a standard hydrogen electrode and a
Pesticides are extracted f known volume and analyz PH-WP The pH of a sample is the reference electrode. PHENOLS-4AAP-WT	Water e determinati Water used to distil	C/MSD. pH on of the activity of the hydrogen ions by potentic Phenol (4AAP) I the sample. The distillate is then buffered to pH	APHA 4500H ometric measurement using a standard hydrogen electrode and a EPA 9066
Pesticides are extracted f known volume and analyz PH-WP The pH of a sample is the reference electrode. PHENOLS-4AAP-WT An automated method is red complex which is mea SO4-IC-WP	Water e determinati Water used to distil asured colori Water	C/MSD. pH on of the activity of the hydrogen ions by potentic Phenol (4AAP) I the sample. The distillate is then buffered to pH metrically.	APHA 4500H ometric measurement using a standard hydrogen electrode and a EPA 9066 9.4 which reacts with 4AAP and potassium ferricyanide to form a EPA 300.1 (modified)
Pesticides are extracted f known volume and analyz PH-WP The pH of a sample is the reference electrode. PHENOLS-4AAP-WT An automated method is red complex which is mea SO4-IC-WP Anions in aqueous matric	Water e determinati Water used to distil asured colori Water	C/MSD. pH on of the activity of the hydrogen ions by potentic Phenol (4AAP) I the sample. The distillate is then buffered to pH metrically. Sulfate by Ion Chromatography	APHA 4500H ometric measurement using a standard hydrogen electrode and a EPA 9066 9.4 which reacts with 4AAP and potassium ferricyanide to form a EPA 300.1 (modified)
Pesticides are extracted f known volume and analyz PH-WP The pH of a sample is the reference electrode. PHENOLS-4AAP-WT An automated method is red complex which is mea SO4-IC-WP Anions in aqueous matric SOLIDS-TOTSUS-WP	Water e determinati Water used to distil asured colori Water es are analy Water	C/MSD. pH on of the activity of the hydrogen ions by potentic Phenol (4AAP) I the sample. The distillate is then buffered to pH metrically. Sulfate by Ion Chromatography zed using ion chromatography with conductivity a	APHA 4500H ometric measurement using a standard hydrogen electrode and a EPA 9066 9.4 which reacts with 4AAP and potassium ferricyanide to form a EPA 300.1 (modified) and/or UV absorbance detectors. APHA 2540 D (modified)

Reference Information

Test Method References:

ALS Test Code	Matrix	Test Description	Method Reference**
THM-SUM-CALC-WP	Water	Total Trihalomethanes (THMs)	CALCULATION
	, i	ents the sum of bromodichloromethane, b tion limit (DL) are treated as zero.	romoform, chlorodibromomethane and chloroform. For the purpose of
VOC+F1-HSMS-WP	Water	VOC plus F1 by GCMS	EPA Method 8260C, Revision 3

The last two letters of the above test code(s) indicate the laboratory that performed analytical analysis for that test. Refer to the list below:

Laboratory Definition Code	Laboratory Location
WP	ALS ENVIRONMENTAL - WINNIPEG, MANITOBA, CANADA
WT	ALS ENVIRONMENTAL - WATERLOO, ONTARIO, CANADA

Chain of Custody Numbers:

GLOSSARY OF REPORT TERMS

Surrogates are compounds that are similar in behaviour to target analyte(s), but that do not normally occur in environmental samples. For applicable tests, surrogates are added to samples prior to analysis as a check on recovery. In reports that display the D.L. column, laboratory objectives for surrogates are listed there.

mg/kg - milligrams per kilogram based on dry weight of sample

mg/kg wwt - milligrams per kilogram based on wet weight of sample

mg/kg lwt - milligrams per kilogram based on lipid-adjusted weight

mg/L - unit of concentration based on volume, parts per million.

< - Less than.

D.L. - The reporting limit.

N/A - Result not available. Refer to qualifier code and definition for explanation.

Test results reported relate only to the samples as received by the laboratory. UNLESS OTHERWISE STATED, ALL SAMPLES WERE RECEIVED IN ACCEPTABLE CONDITION. Analytical results in unsigned test reports with the DRAFT watermark are subject to change, pending final QC review.

ALS Laboratory ANALYTICAL CHEMISTRY & TESTING SERV		ba R2J 3T4 CHEMISTRY INFO: (204) 255 9739
Environmental Division		MICRO INFO: (204) 255 9740 OR (204) 255 9737
FOR LABORATOR Sample Condition L Frozen Cold COMMENT:	Ipon R L1390333-COFC	LAB NO.: TABLE DATE RECEIVED: 12.1/1/2015 nple Container 3.2 BY:
Date Sampled: Nov 1		Date Required:
•	fid/ 355 Transport Ad	
Community Code Number:		Rural Municipality/LGC/UVD: <u>Spring field</u>
SAMPLE TYPE DRINKING WATER	PLEASE PRIN NON-DRINKING WATER	T & PRESS FIRMLY
Untreated Well Treated Well Treated Municipal Non-Treated Municipal Water-Surface-Raw Water-Surface-Treated PURPOSE OF TEST	Sewage/Waste Water Lake/River Swimming Pool Whirl Pool Other City of winner	 Quote number must be provided to insure proper pricing. Failure to property complete all portions of this form may delay analysis. ALS's liability limited to cost of analysis. SERVICE REQUESTED REGULAR PRIORITY EMERGENCY
Private Real Estate	e 🗌 Water Main Schedule B	(50% SURCHARGE) (100% SURCHARGE)
LAB NUMBER	SAMPLE IDENTIFICATION	ALS CUSTOMER #: QUOTE #:
	355 Transport-Oil + grease 355 Transport - SVoc 1 - Ethox/glates Nonly phenols 1 - PAH'S (VC) 355 Transport - PAH/EPF/F2-F4 1 - Phenols 1 - Phenols 1 - Phenols 1 - Phenols 1 - Mercury 1 - Mercury 1 - BOB n - Hexevalent 355 Transport Metals h - Sylphide	NAME: Company: C C Spring field ADDRESS: Dox 215 CITY/TOWN: Oalbank /PROV.: Mb POSTAL CODE: ROE 1JO PHONE: 444 2241 BY: MAIL FAX
	L. Nutrients	
Analyses required _	n n Routinr	(EMAIL ADDRESS) BILLING ADDRESS SAME AS REPORT TO NAME:
	FRUCTIONS ON REVERSE SIDE	PAYMENT PARTICULARS
Part of the Al 12 - 1329 Niakwa Phone: +1 204 255 972	Technology Centre Ltd. LS Laboratory Group Rd. E., Winnipeg, MB Canada R2J 3T4 IO Fax: +1 204 255 9721 www.alsglobal.com pbell Brothers Limited Company	INTERAC CASH Subtotal Subtotal Subtotal SUBTOTION SUBTICATION SUB
	SUBMITTER COPY	ENTERED IN LIMS BY:

1

Appendix C Facility Classification Form

Environment Act Proposal Juliana Manufacturing Ltd. – 355 Transport Road 2014 November Final Report – 14-1078





also available online at http://www.manitoba.ca/certification

Please print clearly or type and follow the instructions on the application form. NOTE: If using Adobe Reader text can be inserted into form and tab between fields.

This application is pursuant to the Water and Wastewater Facility Operators Regulation issued under The Environment Act.

Name of Facility: Juliana Manufa	cturing Ltd.			
Name of Facility Owner: (Municipality/Commission/ _{Jc} Company/Individual/etc)	hn Van der Meulen			
Civic Address of Facility: 38	5 Transport Road, B	ox 5, G	roup 582, RR#5, Winnipeg MB	
Mailing Address of Owner: sa	me as above			
Postal Code: R2C 2Z2		Telep	hone: (204) 668-9989	
Contact Person: John Van der M	eulen	Positi	on: Owner	
Cell or Pager:	Fax: (204) 668-99	943	^{Email:} johnjm@mymts.net	
Is this a REAPPLICATION?	Yes No			
treatment facility under the W	ater and Wastewa just be supplied, I	ater Fa	ded will be used to classify the wastewater cility Operators Regulation. In some cases nost cases it will only be necessary to	
Forward the completed form to:			Please direct questions to:	
Director Environmental Assessment & Licensing Branch Manitoba Conservation 160 – 123 Main Street Winnipeg MB R3C 1A5			Certification Program Coordinator Phone: (204) 945-7065 Fax: (204) 945-5229	
FOR MANITOBA CONSERVATION USE ONLY				
	Stakeholder ID #			
	FO/DWO			

SYSTEM (choose all that apply)				
1.	New or proposed Facility seeking classification			
	Proposed start of operations (month / year) 03/03/2015			
	Existing Facility seeking classification (in operation prior to December 31, 2005)			
	Facility has been in operation since (approximate month/year)			
2.	The facility WILL employ mechanical treatment processes	۲		
	The facility WILL NOT employ mechanical treatment processes	0		

SIZE	SIZE (refer to Supplemental Information for point designation) (2 point minimum to 20 point maximum)						
1.	Maximum population or part ser	ved, peak day	#			1-10	
2.	Design flow average day (Circle volume option & units) OR Peak month's flow average day	Estimated or Actual O O Estimated or Actual O O O	38	 m³/day gal/day m³/day gal/day 		1-10	

VARI	VARIATION IN RAW WASTE ¹ (choose all that apply) (0 point minimum to 6 point maximum)				
1.	Variations do not exceed those normally or typically expected		0		
	Recurring deviations or excessive variations of 100-200% in strength	~			
2.	Recurring deviations or excessive variations of 100-200% in flow		2		
	Recurring deviations or excessive variations of 100-200% in strength and flow				
	Recurring deviations or excessive variations of more than 200% in strength				
3.	Recurring deviations or excessive variations of more than 200% in flow		4		
	Recurring deviations or excessive variations of more than 200% in strength and flow				
4.	Raw wastes subject to toxic waste discharges		6		
5.	Septage or truck-hauled waste discharge is accepted at the facility.		0-4		
	Estimated number of loads per day in peak haul times		0-4		

PREL	PRELIMINARY TREATMENT (choose all that apply)				
1.	Facility pumping of main flow		3		
2.	Screening or comminution	>	3		
3.	Grit removal		3		
4.	Equalization	~	1		

PRIM	PRIMARY TREATMENT (choose all that apply)			
1.	Clarifiers		5	
2.	Anaerobic treatment with biogas flare		10	
3.	Anaerobic treatment with biogas utilization facility		15	

SECONDARY TREATMENT (choose all that apply)			
1.	Fixed-film reactor		10
2.	Activated sludge		15
3.	Stabilization ponds without aeration (ie: sewage lagoon)		5
4.	Stabilization ponds with aeration		8

TERT	TERTIARY TREATMENT (choose all that apply)				
1.	Polishing ponds for advanced waste treatment		2		
2.	Chemical / physical advanced waste treatment without secondary treatment		15		
3.	Chemical / physical advanced waste treatment following secondary treatment		10		
4.	Biological or chemical / biological advanced waste treatment		12		
5.	Nitrification by designed extended aeration only		5		
6.	Ion exchange for advanced waste treatment		10		
7.	Reverse osmosis, electrodialysis and other membrane filtration techniques		10		
8.	Advanced waste treatment chemical recovery, carbon regeneration		4		

9.	Media filtration	5

ADD	TIONAL TREATMENT PROCESSES (choose all that apply)		
1.	Chemical addition: <i>(Please list chemicals used, 2 pts per chemical to max. of 6)</i> coagulant (alum), polymer	v	0 - 6
2.	Dissolved air floatation (other than for sludge thickening)	✓	8
3.	Intermittent sand filter		2
4.	Recirculating intermittent sand filter		3
5.	Microscreens		5
6.	Generation of oxygen		5
SOLIDS HANDLING (choose all that apply)			

SOLI	DS HANDLING (choose all that apply)		
1.	Storage (other than for stabilization)		2
2.	Stabilization by storage (including any storage afterwards)		4
3.	Gravity thickening		2
4.	Mechanical dewatering	~	8
5.	Anaerobic digestion of solids		10
6.	Utilization of digester gas for heating or cogeneration		5
7.	Aerobic digestion of solids		6
8.	Air-drying of sludge		2
9.	Solids reduction (including incineration and wet oxidation)		12
10.	Disposal in landfill	~	2
11.	Solids composting		10
12.	Land application of biosolids by contractor		2
13.	Land application of biosolids by facility personnel		10

DISINFECTION (choose all that apply) (0 point minimum to 10 point maximum)			
1	Chlorination		Б
1.	Ultraviolet irradiation		5
2.	Ozonization		10

EFFLUENT DISCHARGE (choose all that apply) (0 point minimum to 10 point maximum)			
1.	Discharge to surface water (ditch or lake or)	~	0
2.	Mechanical post-aeration		2
3.	Direct recycling and reuse		6
4.	Land treatment and surface or subsurface disposal		4

INSTRUMENTATION (choose one) (0 point minimum to 6 point maximum)			
1. SCADA or similar instrumentation systems are used to provide:			
	Data with no process operation	ullet	0
	Data with limited process operation	0	2
	Data with moderate process operation	0	4
	Data with extensive or total process operation	0	6

LABORATORY CONTROL ² (choose all that apply) (0 point minimum to 15 point maximum)			
1.	1. Bacteriological / Biological (0 point minimum to 5 point maximum)		
	Lab work done outside the facility	>	0
	Membrane filter procedures		3
	 Use of fermentation tubes or any dilution method of fecal coliform determination 		5
2.	2. Chemical / Physical (0 point minimum to 10 point maximum)		
	Lab work done outside the facility	~	0

• (List tests)	Push button or visual methods for simple tests such as pH or settleable solids	3
• (List tests)	Additional procedures such as DO, COD, BOD, gas analysis, titration, solids content or volatile content	5
• (List tests)	More advanced determinations such as specific constituents, nutrients, total oils or phenols	7
• (List tests)	Highly sophisticated instrumentation such as atomic absorption or gas chromatograph	10

APPLICANT VERIFICATION				
I HEREBY DECLARE THAT ALL INFORMATION IN THIS APPLICATION IS TRUE.				
Name of Applicant ³ : (Print) Dennis Heinrichs,	(Print)			
Title: P.Eng.				
Telephone: (204) 453-2301	Fax:			
Email: dheinrichs@dillon.ca				
Signature of Authorized Representative:	Date: 11/06/2014			

Print Application Form

¹The key concepts are frequency or intensity of deviation, or excessive variation from normal or typical fluctuations. The deviations in strength, toxicity, ratio of infiltration to inflow, or shock loads.

² The key concept is to credit laboratory analyses done on-site by facility personnel under the direction of an operator-in-charge with points from 0-15.

³ Applicant must be an authorized representative of the owner/operating authority (i.e. manager, P. Eng., or overall responsible operator).



Wastewater Treatment Form Supplemental Information

This is supplemental information for completing the Application for Wastewater Treatment Facility Classification Form only.

For exact definitions and text refer to Manitoba Regulation 77/2003, Water and Wastewater Facility Operators Regulation and amendment M.R. 162/2005, under The Environment Act (C.C.S.M. c E125).

A copy of the regulation is available by following the link for Manitoba Regulations at: http://www.gov.mb.ca/conservation/envapprovals/publs/index.html

Facilities are classified as follows:

Small system class

A wastewater treatment facility that otherwise meets the criteria of a class 1 wastewater treatment facility shall be classified in the small system class if

- a) it treats wastewater from a population of no more than 500; and
- b) no mechanical treatment processes are employed at the facility.

Classes 1 to 4

Wastewater treatment facilities shall be classified in classes 1 to 4 in accordance with the following table, on the basis of the number of classification points assessed under the classification point system set out in the Water and Wastewater Facility Operators Regulation.

Range of Classification Points	Classification
0 to 30	Class 1
31 to 55	Class 2
56 to 75	Class 3
76 or more	Class 4

Size

Points for size: (2 point minimum to 20 point maximum)

Maximum population or part served, peak day (1 point minimum to 10 point maximum). Points are assigned at 1 point per 10,000 population or part.

Design flow average day or peak month's flow average day, whichever is larger (1 point minimum to 10 point maximum). Points are assigned at 1 point per 4.5 megalitres per day or part.

Authorized Representative

Signatures for the Applicant Verification section must be an individual recognized by the Owner of the facility as able to sign official documentation (i.e. P.Eng., Manager, CAO, etc).

Appendix D *Manitoba Conservation Correspondance*

Environment Act Proposal Juliana Manufacturing Ltd. – 355 Transport Road 2014 November Final Report – 14-1078





Conservation and Water Stewardship

Environmental Compliance and Enforcement Branch 123 Main Street, Suite 160 (Box 60) Winnipeg, Manitoba R3C 1A5 T 204-945-7100 F 204-948-2338 www.manitoba.ca

August 5, 2014

Mike Van der Meulen Juliana Manufacturing Ltd. 355 Transport Road Box Mr 452 Winnipeg MB R2C 2Z2

RE: Requirement for Juliana Manufacturing Ltd. to Apply for Licensing Pursuant to The Environment Act

Dear Mr. Van der Meulen:

Based on a visit to your facility on July 15, 2014, Manitoba Conservation and Water Stewardship would like to inform you that pet treat manufacturing and wastewater treatment are both Class 1 Developments under the *Classes of Development Regulation M.R. 164/88* and therefore require licensing under *The Environment Act.*

Please submit your Environment Act Proposal application by September 30, 2014 to the following address:

Environmental Approvals Branch Manitoba Conservation and Water Stewardship Box 80, 123 Main Street Winnipeg MB R3C 1A5 Attention: Tracey Braun, Director

A copy of *The Environment Act* proposal form and guide can be found at: http://www.gov.mb.ca/conservation/eal/publs/index.html

If you have any questions regarding the above, please contact the undersigned at marguerite.reimer@gov.mb.ca or (204) 945-7016.

Sincerely,

Marguerite Reimer, Environment Officer Environmental Compliance and Enforcement

cc: Tracey Braun, Director, Environmental Approvals Branch Yvonne Hawryliuk, Regional Supervisor, Environmental Compliance and Enforcement A complete **Environment Act Proposal (EAP)** consists of the following components:

- Cover letter
- Environment Act Proposal Form
- Reports/plans supporting the EAP (see "Information Bulletin - Environment Act Proposal Report Guidelines" for required information and number of copies)
- **Application fee** (Cheque, payable to Minister of Finance, for the appropriate fee)

Per Environment Act Fees Regulation (Manitoba Regulation 168/96):

Class 1 Developments\$1,000
Class 2 Developments\$7,500
Class 3 Developments:
Transportation and Transmission Lines \$10,000 Water Developments \$60,000
Water Developments\$60,000
Energy and Mining\$120,000

Submit the complete EAP to:

Director

Environmental Approvals Branch Manitoba Conservation and Water Stewardship Suite 160, 123 Main Street Winnipeg, Manitoba R3C 1A5

For more information:

Phone: (204) 945-8321 Fax: (204) 945-5229 http://www.gov.mb.ca/conservation/eal



Sunstrum, Mary <msunstrum@dillon.ca>

Juliana Manufacturing Environment Act Proposal

Friesen, Chris (CWS) <Chris.Friesen@gov.mb.ca> To: "Sunstrum, Mary" <msunstrum@dillon.ca> Thu, Oct 30, 2014 at 11:55 AM

Mary

Thank you for your information request. I completed a search of the Manitoba Conservation Data Centre's rare species database and found no occurrences at this time for your area of interest.

The information provided in this letter is based on existing data known to the Manitoba Conservation Data Centre at the time of the request. These data are dependent on the research and observations of CDC staff and others who have shared their data, and reflect our current state of knowledge. An absence of data in any particular geographic area does not necessarily mean that species or ecological communities of concern are not present; in many areas, comprehensive surveys have never been completed. Therefore, this information should be regarded neither as a final statement on the occurrence of any species of concern, nor as a substitute for on-site surveys for species as part of environmental assessments.

Because the Manitoba CDC's Biotics database is continually updated and because information requests are evaluated by type of action, any given response is only appropriate for its respective request. Please contact the Manitoba CDC for an update on this natural heritage information if more than six months pass before it is utilized.

Third party requests for products wholly or partially derived from Biotics must be approved by the Manitoba CDC before information is released. Once approved, the primary user will identify the Manitoba CDC as data contributors on any map or publication using Biotics data, as follows as: Data developed by the Manitoba Conservation Data Centre; Wildlife Branch, Manitoba Conservation and Water Stewardship.

This letter is for information purposes only - it does not constitute consent or approval of the proposed project or activity, nor does it negate the need for any permits or approvals required by the Province of Manitoba.

We would be interested in receiving a copy of the results of any field surveys that you may undertake, to update our database with the most current knowledge of the area.

If you have any questions or require further information please contact me directly at (204) 945-7747.

Chris Friesen Biodiversity Information Manager Manitoba Conservation Data Centre 204-945-7747 chris.friesen@gov.mb.ca http://www.gov.mb.ca/conservation/cdc/

-----Original Message-----From: Sent: October-20-14 2:17 PM To: Friesen, Chris (CWS) Subject: WWW Form Submission

Below is the result of your feedback form. It was submitted by WWW Information Request () on Monday, October 20, 2014 at 14:16:41

DocumentID: Manitoba_Conservation

Project Title: Juliana Manufacturing Environment Act Proposal

Date Needed: 2014/10/31

Name: Mary Sunstrum

Company/Organization: Dillon Consulting Limited

Phone: 519-438-1288 x 1282

Email: msunstrum@dillon.ca

Project Description: An Environment Act Proposal is being filled out for Juliana Manufacturing Ltd., which is an existing manufacturing facility that is adding a wastewater treatment system. The information obtained from the COnservation Data Centre will be used in the EAP to describe species of conservation concern that are located at the project site.

Information Requested: Please scan the Manitoba Conservation Data Centre's rare species database and advise of any rare species occurrences in the area of the project site.

Format Requested: Please send a Microsoft Word or Excel document by email.

Location: The project site is 355 Transport Road in the RM of Springfield MB. The legal address for the site is SW ½ 15-11-4E, Lot 6 Block 4 Plan 72355 and Lot 6, Block 2, Plan 35572 in the RM of Springfield.

action: Submit
