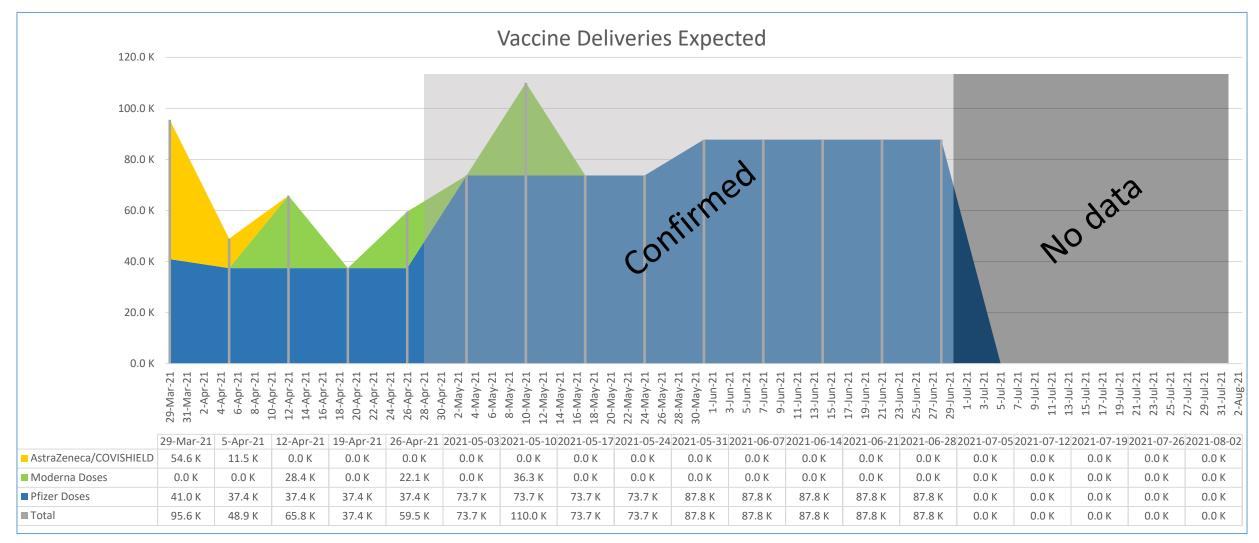
# COVID-19 VACCINATION IN MANITOBA TECHNICAL BRIEFING



#### **COVID-19 DOSE DELIVERY SCHEDULE**





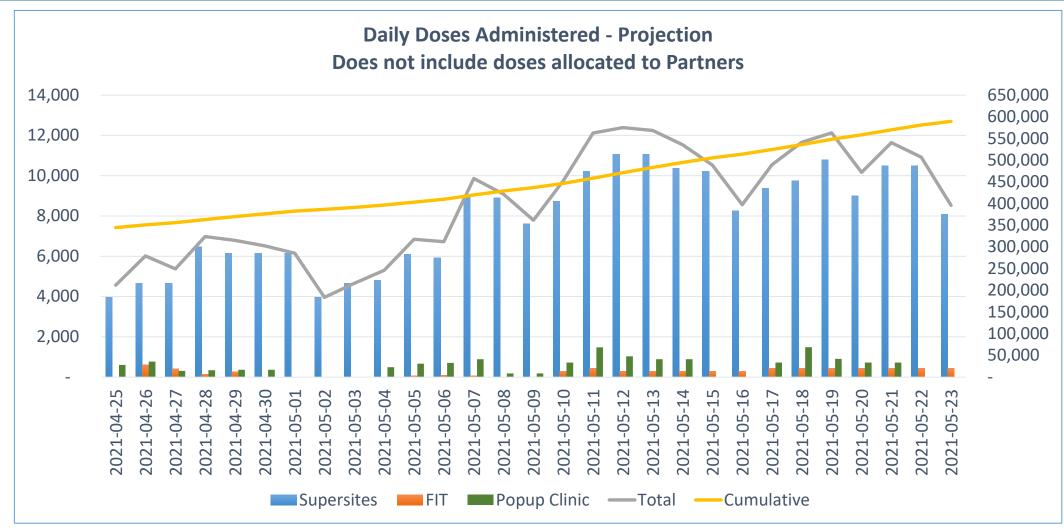
As of April 27, 2021.

Moderna shipment for the week of Apr 19 is delayed. Expected arrive in the following week, reduced to 22,100 doses.

Pfizer shipments increase to 73,710 doses each week from the week of May 3, and further ramp up to 87,750 doses each week from the week of May 31 to June 28

#### DOSE ADMINISTRATION PROJECTION

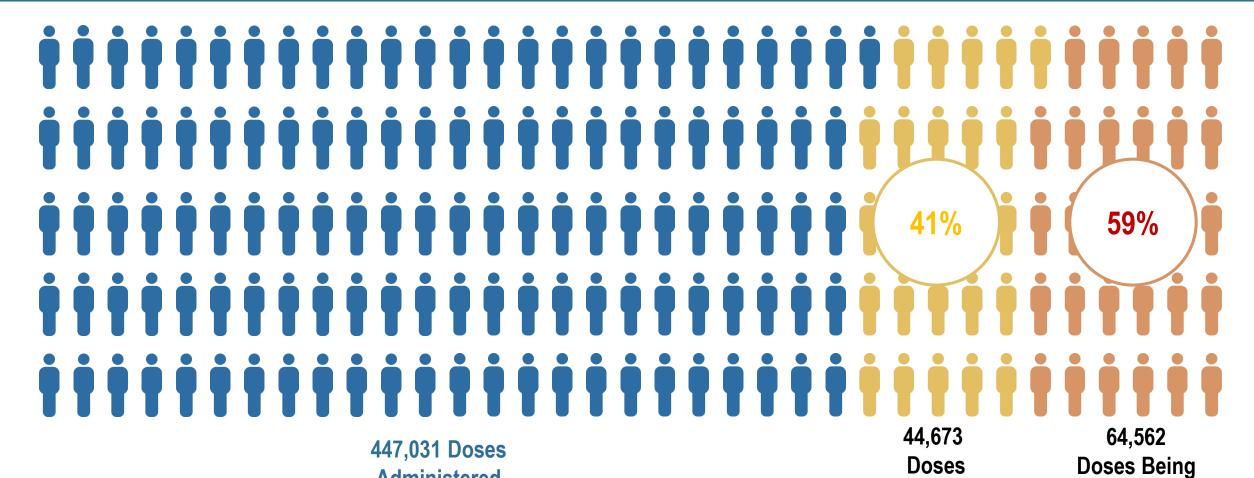






### **DOSE INVENTORIES**





**Administered** 

To First Nation partners, medical clinics and pharmacies

Data as of April 27



**Delivered** 

**Administered** 

### DOSE INVENTORIES



# All 64,562 doses are being administered in the next 10 days



Administered by April 30 – 24,938

Administered by May 03 – 39,967

Administered by May 06 - 56,856

Administered by May 07 – 65,773\*

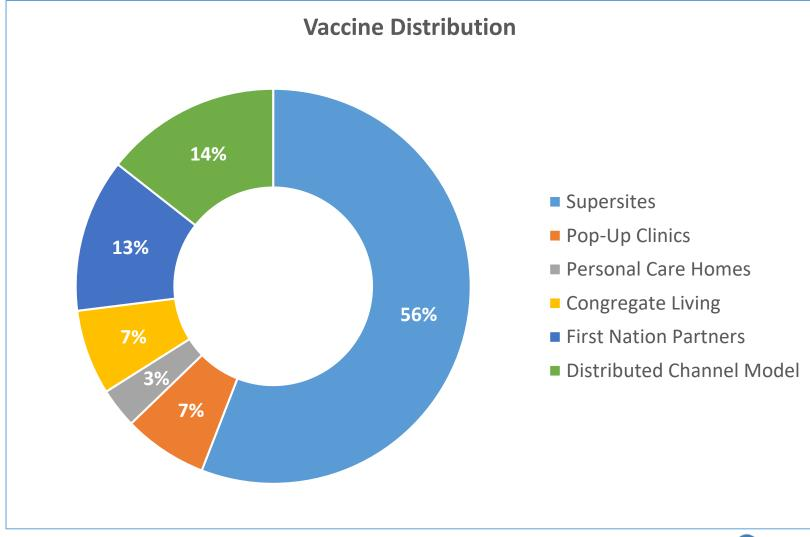
\* Additional shipments of vaccine this week will meet this demand



# VACCINE DISTRIBUTION

# Tel.

#### Where Manitoba's Doses Have Gone





### IMMUNIZATION FORECAST SCENARIO

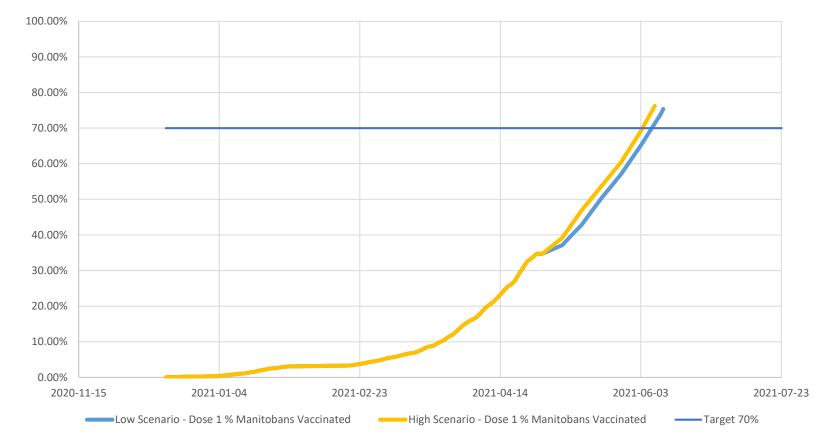


Low Supply Scenario: Based on Pfizer, Moderna and AstraZeneca/Covishield vaccines.

High Supply Scenario: Based on Pfizer, Moderna, AstraZeneca/Covishield, and Janssen.

Target: 70% uptake rate (18+) Low supply scenario: **June 9** High supply scenario: **June 5** 

#### **Immunization Forecast**



Projected as of April 28



## **SUPERSITE UPDATES**



	Doses Administered Last Week	Total Doses Administered To Date
Winnipeg	23,762	200,995
Brandon	5,406	29,080
Thompson	365	4,693
Selkirk	3,746	19,230
Morden	1,674	11,822

# SUPERSITE UPDATES

## **Supersites Launching Soon**

- Supersite in **Steinbach** 294 Lumber
- 2nd supersite for Southern Health - Santé Sud
- Opening date: May 18
- Will update when appointments open

- Supersite in Dauphin 304
   Whitmore Ave. E
- 2nd supersite for Prairie Mountain Health
- Opening date: May 10
- Will update when appointments open



## WEEKLY DOSE ADMINISTRATION PROJECTION



	Last Week Apr 19 - 25	This Week Apr 26 – May 03	Next Week May 03 – May 09
Supersites	35,668	38,211	46,922
Focused Immunization Teams	1,217	1,440	225
Pop-Up Clinic	13,180	2,135	3,109
Total	50,065	41,786	50,256



## WORKFORCE RECRUITMENT



#### **CURRENT WORKFORCE**






2,498 Immunizers
39 Clinic Managers
17 Clinical Leads
1085 Navigators
57 Observers

As of April 27, 2021





# **EXPANDING ELIGIBILITY & ACCESS**



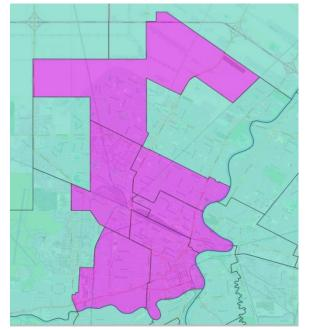
# COMMUNITY-BASED ELIGIBILITY

# Teleph.

### **Expanding to Include More Communities**

 Eligibility includes all people aged
 18+ living in higher-risk geographies as well as people working in specified jobs

All eligible Winnipeg communities



- Communities eligible to book today:
  - Point Douglas North
  - Downtown West
  - Brandon Downtown
    - Pacific Ave. to the north
    - 1st St. to the east
    - Richmond Ave. to the south
    - Between 17th and 18th
       St. to the west

# COMMUNITY-BASED ELIGIBILITY



## **Expanding to Include Higher-risk Areas**

- Communities that continue to be eligible:
  - Inkster East,
  - Downtown East,
  - Point Douglas South, and
  - Seven Oaks West.
- Specified jobs in these7 communities:
  - at a K-12 school,
  - as a child care or day care provider,
  - in a food processing facility, including as a food inspector,

- as a public health inspector or workplace safety and health officer
- grocery store, convenience store or retail gas location, or
- anywhere that serves or provides food, including restaurants, food banks, soup kitchens.
- 18+ eligibility also includes all people living and working (in any job) in the Northern Regional Health Authority, including Churchill.

# VACCINE UPTAKE AND HESITANCY

# Teleph .

#### What We Know

- Manitoba has a table with data science, public health, communications and engagement and VITF officials to evaluate current situation, identify data needs, recommend policy and communications
- Current rates of vaccination show broad coverage at the overall population level

- Highest rates of vaccination are seen in those age cohorts that have been eligible the longest
- However we are beginning to see patterns emerge, identifying communities, populations & demographics that are falling behind

# VACCINE UPTAKE AND HESITANCY



## **Vaccine Uptake by Health District**

Health District	Region	Pop.	First Dose	% vaccinated (at least one dose)
Stanley	Southern	2789	171	6.1%
Winkler	Southern	13468	1837	13.6%
Hanover	Southern	10656	1591	14.9%
Point Douglas South	Winnipeg	12032	2080	17.3%
River East South	Winnipeg	15144	3160	20.9%
North Norfolk	Southern	3401	726	21.3%
Inkster East	Winnipeg	12643	2743	21.7%
Point Douglas North	Winnipeg	23963	5263	22%
Altona	Southern	7029	1610	22.9%
Downtown East	Winnipeg	32238	7493	23.2%

# VACCINE UPTAKE AND HESITANCY



### **Next Steps**

- Outreach for feedback from public health and community partners
- Ongoing work with ethno-cultural and newcomer-serving organizations
- Translation and language materials
- Outreach with religious and civic leaders in key regions

- Targeted #ProtectMB advertising or community-led initiatives
- Government policy or service responses such as community-based eligibility
- Continuous process to advance vaccination results

# COVID-19 VACCINATION IN MANITOBA QUESTIONS?



