








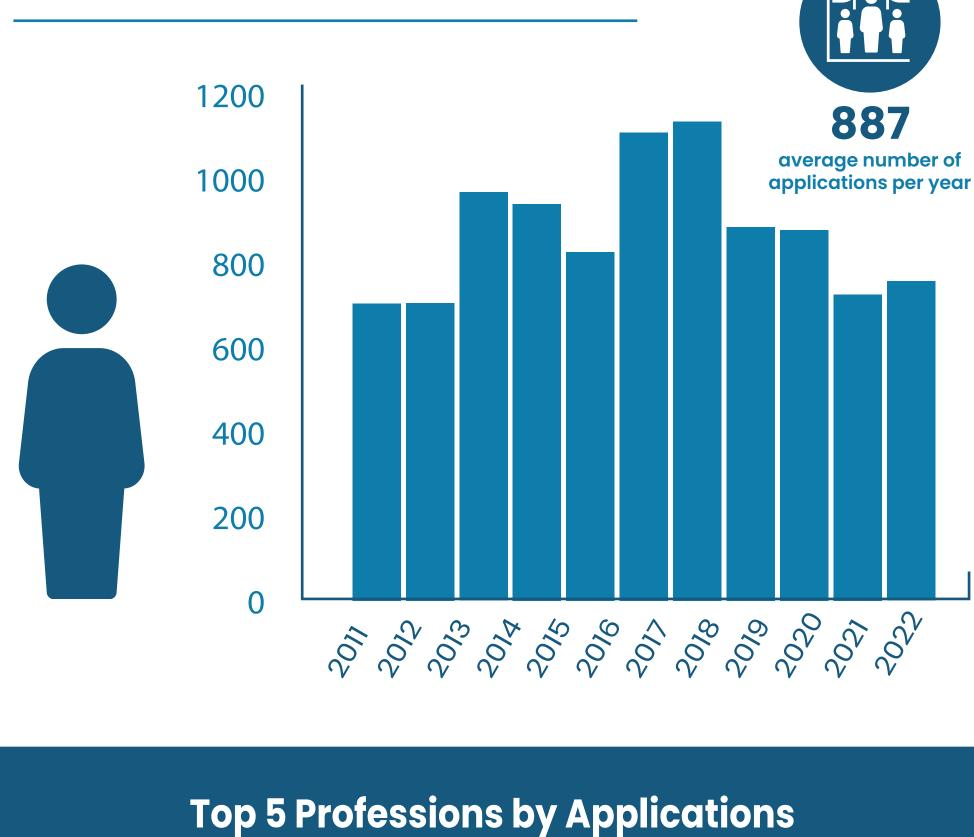




47%





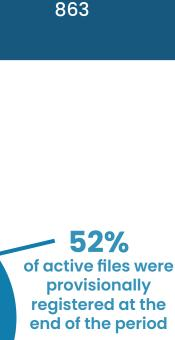






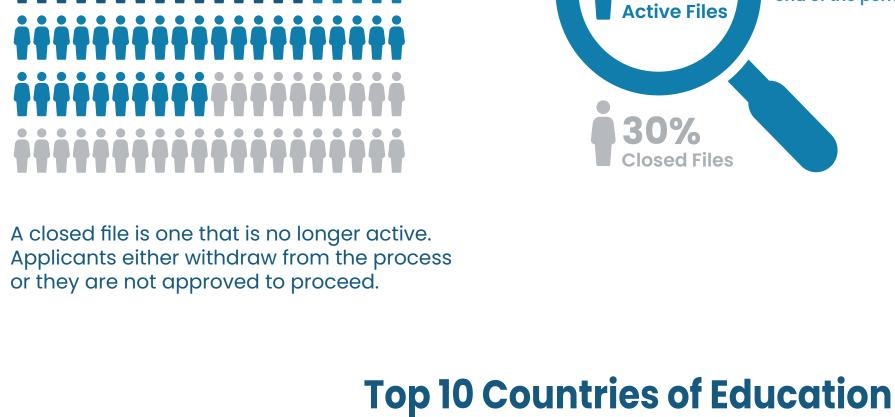








Engineering

Technologies













of all applicants came from these 10 countries






average time to

provisional registration



India 551 United States 407





average time to

registration

17%

Active Files

Application Outcomes

What's happening in the

Health Professions



5 354

9/111

3 424 NIGERIA

414

EGYPT

10 74

AUSTRALIA

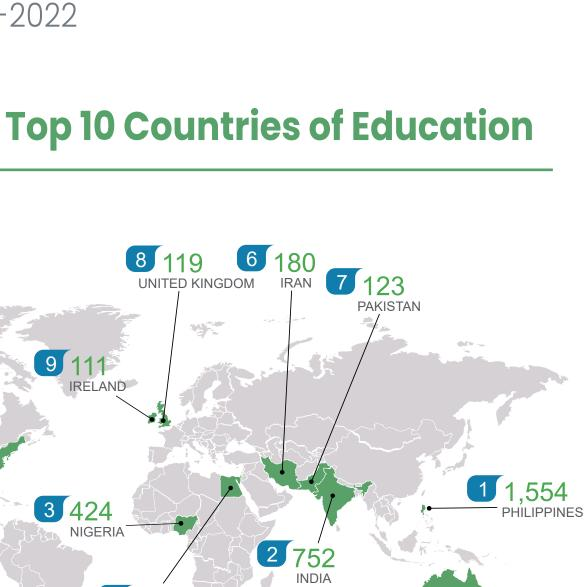
5

Speech

& Hearing

129

IRELAND



45% of active files were provisionally

registered at the end of the period

of applicants in the health professions came from these 10 countries **Median Timelines**

114

different

countries of

education

81%

Timelines to registration are partially dependant upon the applicant, and reasons for

vary as much as

each individual's

etc. all impact

the process on an individual basis.

REGISTRATION 2.8 years **PROVISIONAL REGISTRATION 2.7** years extended timelines circumstance - initial **APPLICATION** settlement, family, financial pressures,

Top 5 Professions by Applications

Licensed

Practical Nursing

841



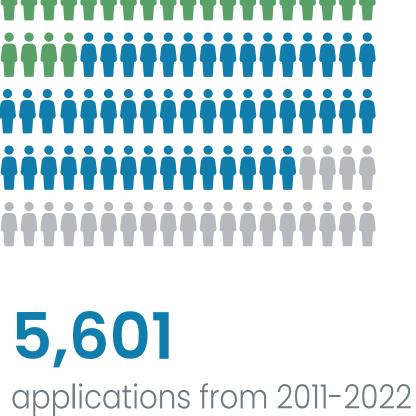
Medicine

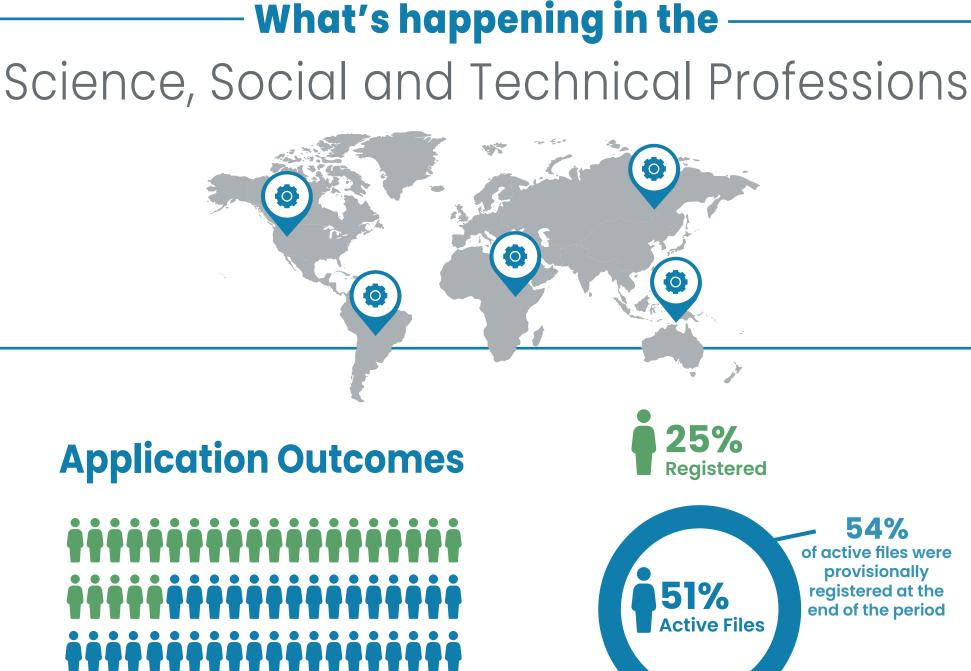
1,552

Registered

Nursing

1,020





Top 10 Countries of Education

6 254

21,097 INDIA

5 255

REGISTRATION

1.7 years

UNITED KINGDOM IRAN

7 208

Pharmacy



127

Timelines to registration are partially dependant upon the applicant, and reasons for extended timelines vary as much as

each individual's

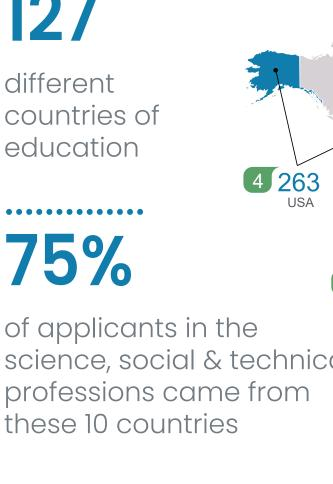
settlement, family,

financial pressures,

the process on an

etc. all impact

circumstance — initial

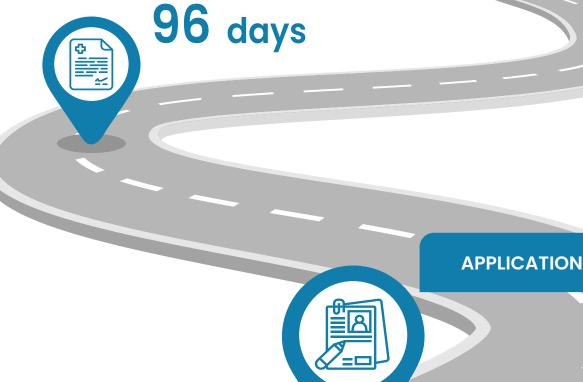


Median Timelines

9 112 BRAZIL 3 613 _ NIGERIA

9 112

ISRAEL



PROVISIONAL REGISTRATION



Engineering

2,617



Accounting

1,416



Engineering

Technologies

863





166

individual basis.



313