## Influenza Surveillance Report 2019–2020

### Week 48 (Nov. 24-30, 2019)

Data extracted Dec.6, 2019 at 11:00 am Next report date: Dec. 13, 2019

**Provincial Update:** Influenza activity in Manitoba remains at a low level. While the influenza A detections in Week 48 decreased from the previous weeks, influenza B detections increased from Week 47. Clustering of influenza B cases was detected in a small number of Northern communities. Laboratory-confirmed influenza outbreaks have been reported from long Term Care facilities. Other respiratory viruses continue to co-circulate. Activity level in syndromic indicators overall increased from Summer, but has been similar in last few weeks and is within expected levels at this time of a year.



**National Update:** In Week 47, Influenza activity was at the seasonal threshold, indicating beginning of this season at the national level in mid-November, when the influenza season typically begun over the past decade. Influenza A(H3N2) continues to be the most common influenza virus circulating in Canada for the season to date. However, an increasing proportion of detections of A(H1N1) and B have been observed. A third of laboratory detections of influenza were influenza B in Week 47, unusual for this time of year.

International Update: As of Week 48, seasonal influenza activity in the United States has been elevated for four weeks and continues to increase. Overall, influenza B/Victoria viruses are the most common followed by influenza A(H1N1)pdm09 and influenza A(H3N2). However, the predominant virus varies by region and age group.

# Laboratory Laboratory-confirmed influenza cases: Influenza A: <5 Influenza B: 23

#### From Sept.

- Influenza A: 40Influenza B: 62
- Vaccine As of Dec.6
- % received by MHSAL of total influenza vaccine doses ordered from manufacturers: 100% + an additional 5% over the original contracted amount
- % shipped from MHSAL across Manitoba of total doses ordered by immunization service providers: 94%

# Severity Severe outcomes associated with influenza: Hospitalizations: <5 ICU\* admissions: 0 Deaths: 0 From Sept. Hospitalizations: 10

ICU\* admissions: 0
 Deaths: 0

# Calls This Week Calls to Influenza Service at

Health Links-Info Santé: 16

Antiviral This Week
Units of antiviral dispensed from pharmacies: 12

# Outbreaks This Week Laboratory-confirmed influenza

Laboratory-confirmed influenza outbreaks:

- Influenza A: <5</li>
- Influenza B: **<5**
- Influenza A & B: 0

#### From Sept.

- Influenza A: <5</li>
- Influenza B: <5</li>
- Influenza A & B: 0

# Physician Visits This Week

Visits to sentinel physicians due to ILI: 1.9 %

#### **ER Visits**

This Week

Respiratory visits to Emergency Department (ED): **152/day** 

**Note**. \* ICU admissions were also included in hospitalizations. Numbers are subject to change. Missed events in the current report due to a delay of submission to MHSAL will be included in later reports when data become available.

# Influenza Surveillance Report 2019-2020

Figure 1. Weekly Cases of Laboratory-Confirmed Influenza, Manitoba

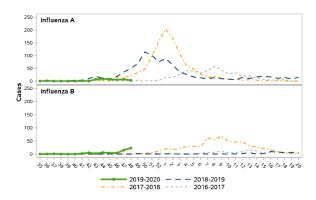


Figure 3. Weekly Influenza and ILI Outbreaks, Manitoba

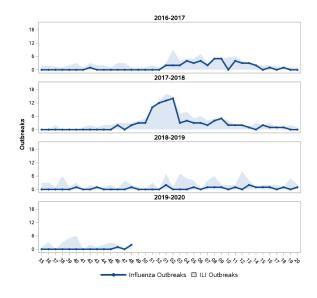


Figure 2. Average Daily Respiratory Visits to Emergency Department and % of Total Visits, Winnipeg Regional Health Authority, Manitoba

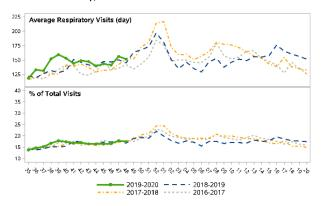


Table 1. Antiviral Resistance of Isolates by Influenza Type and Subtype since September 1, 2019

		Oseltamivir		Zanamivir	
		R*	S**	R*	S**
Canada	A(H3N2)	0	41	0	41
	A(H1N1)	0	18	0	18
	В	0	16	0	16
Manitoba	A(H3N2)	0	1	0	1
	A(H1N1)	0	2	0	2
	В	0	5	0	5

<sup>\*</sup> Resistant \*\*Sensitive

Table 2. Influenza Strain Characterization reported by National Microbiology Laboratory since September 1, 2019

Strain	Number of viruses		
	Canada	Manitoba	
A/Kansas/14/2017-like	14	1	
A/Brisbane/02/2018-like	21	3	
B/Colorado/06/2017-like	15	6	

As per the World Health Organization (WHO), all seasonal quadrivalent influenza vaccines for 2019–2020 in the northern hemisphere contain those strains.